

REVOLUTIONARY DESIGNS
TRANSFORMING THE INDUSTRY



AND IT'S JUST THE BEGINNING

2018 PRICEBOOK CATALOG

Prices effective
June 1, 2018
Prices Subject to change
without notice.

### **Table of Contents**



### **The NEW Specialized Solutions Series**

- 4100DBDL pg.4-5

- 3275VRP-LC pg. 6

- 3250SOM-LC "Strike-O-Matic™" pg.7



### **Axion Premium Electric Strikes**

- 4100 Series pg. 9-12 - 4200 Series pg. 13-17

- 4800 Series pg. 18-24 - EN Series pg. 24-31

- 3000 Series pg. 32-43



### **Light Commercial Electric Strikes**

- 00 Series pg. 44-46 - 01 Series pg. 47 Where it all - 2000 Series pg. 48-49 - 1000 Series pg. 49 began.

### **Accessories**

- 4850ITL / ANSI ITL pg. 51 - Latchbolt Monitoring pg. 52
- Wireless Chimes pg. 53 - 017TDC-4/018-4 Series pg. 54
- Door Alarms/Switches pg. 55 - Chimes/Bells/Buzzers pg. 56
- Low V. Transformers pg. 57 - Pushbuttons pg. 58

#### Other

- Glossary pg. 59 - Strike Selector pg. 60-61 - Conditions of Sale pg. 62 - Cross Reference pg. 63

#### **Whats New!!!**

- 323478F-LC & 323478FX-LC The Smallest Electric Strike in the world is now FIRE RATED
- 3250SOM-LC "Strike-O-Matic™" The smallest solution for use with the Door-O-Matic™.
- 3275VRP-LC -
- ANSI-ITL now with an 2-3/4" installation tool All-in-one ANSI prep installation tool.
- 41-4200-AK replaces 4100-AK now for both 4100 & 4200 electric strikes.

#### **Discontinued**

- 478-ITL - Replaced by ANSI-ITL - 4100-AK - Replaced by 41-4200-AK

EFFECTIVE DATE | | June 1st, 2018

### **SPECIALIZED SOLUTIONS**

**ELECTRIC STRIKE SERIES** 

SOLUTIONS FOR UNIQUE INSTALLATIONS
THAT ONLY WE CAN PROVIDE



3250SOM-LC STRIKE-O-MATIC™

THE DOOR-O-MATIC TM SOLUTION

THE SMALLEST ELECTRIC STRIKE IN THE WORLD... DOES IT AGAIN!



4100DBDL

THE DEADBOLT SPLIT LATCH SOLUTION

Provides emergency deadbolt override!

AND NIGHT LATCH FUNCTION FOR MORTISE LOCKS WITH DEADBOLTS

**3275VRP** 

THE VERTICAL ROD LATCH SOLUTION





SMALLEST RIM PANIC SOLUTION AVAILABLE

### THE DEADBOLT SPLIT LATCH SOLUTION



### **4100DBDL**

SPECIALIZED SOLUTIONS
ELECTRIC STRIKE SERIES

The only electric strike with two locking — mechanisms that function separately.

TR.

Designed for deadbolt **privacy**, allowing for an emergency **override**.

Can be used for a night-latch function as well (Leave the deadbolt latch un-powered).

4 Faceplates included

Great
places the
4100DBDL
can be
used:



SLEEPING

ROOMS



LABORATORY













MACHINE SHOPS



### **Key Features:**

- Two independently operated latch systems.
- Use with mortise locks with dead bolts up to 1" projection.
- Flexible: Always be prepared!
  - 4 faceplates included
  - 12 & 24DC, 12-24 AC, Low Current Draw
  - 1 Trim Skirt (matching finish)
- Strong: 2,000 lbs. holding force on each latch
- Durable: Exceeds 1,000,000 Life Cycles
- Works with the Schlage<sup>®</sup> L Series & Yale<sup>®</sup> 8700 Series without relocating mounting tabs.
- 1 11/16" backset.

<b>Electric Characteristics</b> *Per latch*				
<u>Voltage</u>	Current/Amps	<u>Ohms</u>	<u>Duty</u>	Sound
12DC	0.240	50	Intm./Cont.	Silent
24DC	0.114	210	Intm./Cont.	Silent
12AC @ 60h	z 0.210	50	Intm.	Buzz
16AC @ 60h	z 0.280	50	Intm.	Buzz
24AC @ 60h	z 0.420	50	Intm.	Buzz

Price: 4100DBDL-32D (Satin Stainless Steel – BHMA630)	\$558
The following finishes are: • 4100DBDL-US4 (Satin Brass – BHMA606) • 4100DBDL-US10 (Satin Bronze – BHMA612) • 4100DBDL-US10B (Dark Bronze – BHMA613)	\$639
The following finishes are: • 4100DBDL-32 (Polished Stainless Steel – BHMA629) • 4100DBDL-US3 (Bright Brass – BHMA605)	\$699
To order Fail-safe see table to the right $ ightarrow$	RS price same as above.

#### Standards:

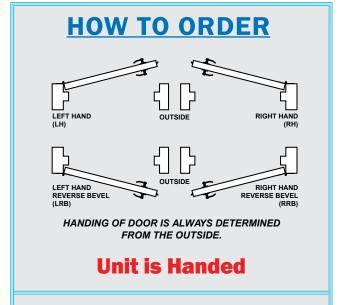
- 3-hour fire rated UL10C. Fire Tests of Door Assemblies.
- BHMA Grade 1: ANSI/BHMA A156.5
- **UBC 7-2**, Uniform Building Code.
- **CAN4 S104**, Standard Method for Fire Tests of Door Assemblies.
- NFPA 252 Issue: 1999/01/01 Standard Methods of Fire Tests of Door Assemblies.











### **4100DBDL** Handing and Failsafe Chart

Both latches Fail Secure (unlocks with power): 4100DBDL-LH-(finish) 4100DBDL-RH-(finish)

Both latches Fail Safe (locks with power): 4100DBDL-RS-LH-(finish) 4100DBDL-RS-RH-(finish)

Top latch (only) is Fail Safe (locks with power): 4100DBDL-RST-LH-(finish) 4100DBDL-RST-RH-(finish)

Bottom latch (only) is Fail Safe (locks with power): 4100DBDL-RSB-LH-(finish) 4100DBDL-RSB-RH-(finish)

### THE VERTICAL ROD SOLUTION



### **3275VRP-LC**

The 3275VRP is the smallest electric strike solution for vertical rod latches.

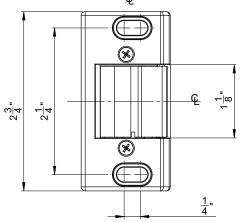
Utilizes the reliable 3000 series mechanism.

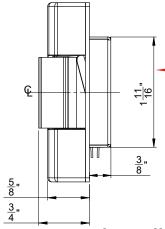
#### For Use with:

- Sargent 97/68
- Arrow 3700/S1150/600
- Cal-Royal 9860V/F9860V
- Town Steel ED1200F
- Von Duprin 33/35
- Von Duprin 98/99 (Without the Deadlocking option)

<b>VOLTAGE</b>	PULL IN/HOLD AMPS	<u>OHMS</u>
12VDC	.743/.298	13
12VAC	.715/.277	13
24VDC	.397/.170	13
24VAC	.378/.173	13
DUTY	! Intermittent/Continuous	S









LC100
included (with surge
& kickback protection)

#### Features:

- All stainless steel construction
- BHMA Grade 1
- 1,500 lbs holding force
- 500,000+ life cycles
- Horizontal adjustment
- 1/16" spacer plate provided

### **SPECIALIZED SOLUTIONS**

**ELECTRIC STRIKE SERIES** 

Finishes:
275VRP-LC-ALUM
(Aluminum Powder Coat)
275VRP-LC-DKBZ
(Dark Bronze Powder Coat)
LC100 included

Price:
\$349

Available
September 2018

### 3250SOM-LC (STRIKE-O-MATICTM)

### The only electric strike for use with Door-O-Matic®

- Utilizes the reliable 3000 series mechanism.
- 1/8" Horizontal adjustment included.
- LC100 included for surge and kickback protection

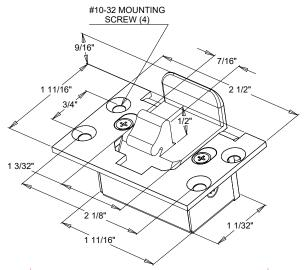
VOLTAGE	PULL IN/HOLD AMPS	<u>OHMS</u>
12VDC	.743/.298	13
12VAC	.715/.277	13
24VDC	.397/.170	13
24VAC	.378/.173	13
<u>DUTY</u>	Intermittent/Continuous	



#### **Features:**

- Two faceplates provided in aluminum and dark bronze finish
- BHMA Grade 1
- 1,500 lbs holding force
- 500,000+ life cycles
- Horizontal adjustment
- Patented





SPECIALIZED SOLUTIONS
ELECTRIC STRIKE SERIES

Finishes: 3250SOM-LC-ALDB (Aluminum & Dark Bronze Powder Coated Faceplates)

LC100 included

\$389 Available September 2018

**Price:** 

# THE COMPLETE LINE OF ONE BOX SOLUTIONS


323478F-LC

FOR CYLINDRICAL

THE SMALLEST FIRE
RATED ELECTRIC STRIKE
IN THE WORLD

3 HOUR FIRE RATED

3 Faceplates included



FOR CYLINDRICAL & MORTISE LOCKS

4100

4 FACEPLATES
INCLUDED



3 HOUR FIRE RATED 4850

FOR RIM PANIC EXIT DEVICES

HANDLES BOTH 1/2" & 3/4" LATCHES

NOW WITH 3
SPACER PLATES





FOR RIM PANIC EXIT DEVICES 4800F



3 HOUR FIRE RATED

FIRE RATED AT NO ADDITIONAL COST 4200 FOR CYLINDRICAL 8



THE MOST FLEXIBLE STRIKE AVAILABLE!



### **EN400CMRP**

THE GATE SOLUTION FOR CYLINDRICAL, MORTISE, & RIM PANIC EXIT DEVICES



323478LC

FOR CYLINDRICAL LOCKSETS





THE SMALLEST ELECTRIC STRIKE IN THE WORLD

# THE ONE BOX SOLUTION FOR CYLINDRICAL AND MORTISE LOCKS







RAMP EXTENSION **FOR THE 4100** 

WHEN YOU NEED THAT EXTRA 1/4" ON RACO™ FRAMES (OR SIMILAR)

**NOW AVAILABLE** 

### **4100LBSM**

**LATCHBOLT AND** STRIKE MONITORING

MICROSWITCHES ARE A THING OF THE PAST!

### THE ONE BOX SOLUTIO FOR CYLINDRICAL AND MORTISE LOCKS



### **Key Features:**

- · Use with cylindrical locksets, mortise locks without dead bolts and mortise exit devices.
- 1 3/8" shallow backset allows the 4100 to be used in 2" fire rated frames with 1/2" sheetrock ingress.
- Flexible: Always be prepared!
  - 4 faceplates included
  - 12 & 24DC, 12-24 AC, Low Current Draw
  - 1 Trim Skirt (matching finish) which covers competitor cutouts



• Strong: 3,000 lbs. of Holding Force (factory tested)

Durable: Exceeds 1,000,000 Life Cycles

 Works with the Schlage<sup>®</sup> L Series & Yale<sup>®</sup> 8700 Series without relocating mounting tabs.

# 4 -7/8" 3-3/8" 1-3/8"

#### Standards:

- 3-hour fire rated UL10C, Fire Tests of Door Assemblies.
- Listed for UL1034 Burglary Resistant Electric Locking Mechanism, Grade 1 c
- 294 (6th Edition) Listed
- BHMA Grade 1: ANSI/BHMA A156.5
- **UBC 7-2**, Uniform Building Code.
- CAN4 S104, Standard Method for Fire Tests of Door Assemblies.
- NFPA 252 Issue: 1999/01/01 Standard Methods of Fire Tests of Door Assemblies.
- USPT Patented #US20110241361
- ANSI/BHMA A156.31-2007

NOTE: WH fire listing is void when using fail safe action.



Intertek

The best way to mark and cut for the 4100...

**Need an** 

**Installation Tool** 

See page 51

use the ANSI-ITL.

### **Everything** included.











www.trineonline.com



### THE ONE BOX SOLUTION

### FOR CYLINDRICAL AND MORTISE LOCKS



#### **Aesthetics Matter**

The **Premium** stainless steel trim skirt cleans up the cut line.

Not worrying about a perfect cut on the face saves time and looks great. Since aesthetics matter, the premium trim skirt ALWAYS matches the finish on the faceplates and electric strike body.





### **Cutting Matters**

1-3/8" Low profile backset provides ease of installation. Why cut for a deadbolt 100% of the time when they are only used 5% of the time.



### **Electric Characteristics**

<u>Voltage</u>	Current/Amps	<u>Ohms</u>	<u>Duty</u>	<u>Sound</u>
12DC	0.240	50	Intm./Cont.	Silent
24DC	0.114	210	Intm./Cont.	Silent
12AC @ 60	hz 0.210	50	Intm.	Buzz
16AC @ 60	hz 0.280	50	Intm.	Buzz
24AC @ 601	hz 0.420	50	Intm.	Buzz

No additional "pacs" required.

#### **Power Matters**

Low Current Draw
.240 Amp at 12DC makes it very PoE Friendly

12 & 24DC :: 12 through 24AC All the low voltage flexibility you need.



Low current draw, under 300 mA for 12DC, solves a number of installation and network load issues.

Price:	
100-32D	(Satin Stainless Steel - BHMA630)

### The following finishes are:

- 4100-US4 (Satin Brass BHMA606)
- 4100-US10 (Satin Bronze BHMA612)
- 4100-US10B (Dark Bronze BHMA613)

### The following finishes are:

- 4100-32 (Polished Stainless Steel BHMA629)
- 4100-US3 (Bright Brass BHMA605)

For Fail-safe action (locks with power) add "RS" to the item number. EX: 4100RS-32D

RS price same as above.

\$499

\$589

\$648

Faceplates, strike body, mounting screws, latch, and trim skirt all match the finish.

### **4100 Accessories**



### 4100LB & 4100DBDL-LB & NOW WITH STRIKE MONITORING (SM)

The microswitches you've used for 30 years are a thing of the past. They are affected by moisture and fail sooner than you expect.

The Trine LB AND LBSM makes use of a sealed magnetic reed switch that is moisture and environmentally resistant with a life cycle count in excess of 2 million.

Stop replacing strikes due to low cost microswitches and start using a real Latchbolt Monitoring Solution.



### 4100LB/LBSM **CHARACTERISTICS:**

CONTACT FORM: CONTACT RATING: 10W

SWITCHING VOLTAGE: 30V MAX AC/DC

**SWITCHING CURRENT:** 0.5 A CONTACT RESISTANCE

150 MILLIOHM STATIC:

BREAKDOWN VOLTAGE: 200 VDC -40° - 130° C OPERATING TEMP:

2.000.000+ RATE:

**CYCLES** 

#### **Price:**

4100LB

4100LBSM

add \$80 to the list price. add \$99to the list price.

#### 4100RX-250

- 1/4" stainless steel ramp extensions.
- Perfect for Raco® frames or similar.
- Extension acts like a trim skirt to hide the cut line pocket.



Finishes:	Price:
<b>4100RX-250-32D</b> (Satin Stainless Steel – BHMA630)	\$48
US32 (Polished Stainless – BHMA629) US10B (Dark Bronze – BHMA613)	\$73 \$73

#### 41-4200-AK: Accessories Kit

- Standard and Torx<sup>®</sup> screws
- 4100 & 4200 Latch shims
- Plug-in style wire connectors
- Sealed crimp connectors

**Price: \$29** 

#### Piezo Buzzers:

- BZ-12: Audible buzzer for 12DC power
- BZ-24: Audible buzzer for 24DC power

DC VOLTAGE **ONLY** 

Price: \$14

### **Additional Faceplates:**

#### **Aluminum Solution**

We offer 3 faceplate sizes to meet the demands of aluminum installations.

All faceplates can be used with the 4200.







CRD7:

6-7/8" x

\$30

\$50

1-1/4"



CCRD:

4 - 7/8" x

1-1/4"

9" x	
_	

The following finishes are: 32 (Polished Stainless - BHMA629) US3 (Bright Brass - BHMA605)

32D (Satin Stainless - BHMA630)

\$70

\$60

**S40** 

CRD8:

1-7/16"

7 - 15/16" x

\$30

\$60

\$50

**S60** 

\$55

\$45

**\$25** 

The following finishes are: **US4** (Satin Brass - BHMA606) US10 (Satin Bronze - BHMA612)

US10B (Dark Bronze - BHMA613) www.trineonline.com

**Prices for faceplates only** 

### THE ONE BOX SOLUTION

FOR CYLINDRICAL AND DEADLATCHES



**4200** 

THE BEST **LOW CURRENT DRAW MOST FLEXIBLE** FRAME MATCHING **ELECTRIC STRIKE** ON THE MARKET

4200CC-10B-32D 2 FINISHES - 1 BOX




### THE ONE BOX SOLUTION FOR CYLINDRICAL AND DEADLATCHES



### THE FLEXIBLE STRIKE

### The 4200



### **Key Features:**


- Use with cylindrical locksets & dead latches in <u>aluminum</u>, metal, and wood frames. The 4200 <u>solves</u> problems auxiliary latch "pins" found on Adams Rite<sup>®</sup> locks.
- Tall Cavity solves door sag problems. Tallest latch in its class.
- 1 1/16" shallow backset solves frame depth problems.
- 4 faceplates included
- 12 & 24DC, 12-24 AC
- 3/8" Trim Skirt Included color matched trimskirts SOLVE bad cuts.
  - Removeable Fascia: Change colors in the field to match your frame.

#### **Standards:**

- ANSI/BHMA Grade 1 A156.31-2007
- ETL Listed for UL1034 Burglary Resistant Electric Locking Mechanism
- ETL Listed for UL294 (6th edition)



### **FLEXIBLE CAVITY**






### THE ONE BOX SOLUTION

FOR CYLINDRICAL AND DEADLATCHES

### **FLEXIBLE FINISH**




Henry Ford once said, "you can have any color you want, so long as it's black. Need an Installation Tool

See page 51

The best way to mark and cut for the 4200... use the ANSI-ITL.

**And the competition agrees** 










### **CHANGE FINISH IN THE FIELD WITH OUR CK SYSTEM**

### **THE ONE BOX SOLUTION**

FOR CYLINDRICAL AND DEADLATCHES



### **FLEXIBLE FACEPLATES**



## THE BEST SOLUTION FOR ALUMINUM FRAMES

### ALL 4 FACEPLATES INCLUDED

### AVAILABLE IN 6 FINISHES

#### 41-4200-AK: Accessories Kit

- Standard and Torx<sup>®</sup> screws
- 4100 & 4200 Latch shims
- Plug-in style wire connectors
- Sealed crimp connectors

**Price: \$29** 

### **FLEXIBLE POWER**

#### **Electric Characteristics Voltage Current/Amps Ohms Duty** Sound 12DC 0.240 50 Intm./Cont. Silent **24DC** 0.114 210 Intm./Cont. Silent 0.210 12AC @ 60hz 50 Intm. Buzz 0.280 16AC @ 60hz 50 Intm. Buzz 24AC @ 60hz 0.420 50 Intm. Buzz

#### **Power Matters**

Low Current Draw
.240 Amp at 12DC makes it very PoE Friendly

12 & 24DC :: 12 through 24AC All the low voltage flexibility vou need.



**Price:** 

\$25

Price:

4200-32D: Stainless Steel Faceplates with Black Fascia – Use with the CK System ->

4200-ALUM: Aluminum Faceplates & Fascia

4200-BLK: Black Faceplates & Fascia

4200-DKBZ: Dark Bronze Faceplates & Fascia

4200-GRN: Green Faceplates & Fascia

4200-WHT: White Faceplates & Fascia

Add "RS" for Fail-safe model (ex: 4200RS-32D)

**CK System** 

CK-ALUM: Aluminum Fascia/Trimskirt

CK-BLK: Black Fascia/Trimskirt

**CK-DKBZ:** Dark Bronze Fascia/Trimskirt

**CK-GRN:** Green Fascia/Trimskirt **CK-WHT:** White Fascia/Trimskirt

**CK-PK:** This pack includes 4 Fascia &

Trimskirt finish (except black)

**Price:** 

\$80



### THE ONE BOX SOLUTION FOR CYLINDRICAL AND DEADLATCHES


### The 4200CC-10B-32D

### **Key Features:**

- Two finish options in one box means you're ready for most frames.
- Tall Cavity solves door sag problems. Tallest latch in its class.

ALL ITEMS SHOWN ARE INCLUDED





4200CC-10B-32D (squared corners)
4200CCRD-10B-32D (rounded corners)

**Price:** 

\$179

### The 4200CC7-10B-32D

### **Key Features:**

- The two most common faceplate sizes for aluminum frames plus two finish options all in one box.
- Solves door sag problems. Tallest latch in its class.





ALL ITEMS SHOWN ARE INCLUDED

Price:

\$199

## THE ONE BOX SOLUTION FOR RIM PANIC EXIT DEVICES

4800F



THE 3/4" SOLUTION FIRE RATED AT A NON-FIRE RATED COST

THE 1/2" SOLUTION **3 SPACERS INCLUDED 6 THICKNESSES CREATED** 



### HE FIRE RATED

### **Γhe 4800F**

### **FIRE RATING IS THE EVERDAY STANDARD**

- For use with surface mounted rim exit devices with up to 1" throw. For use in new or replacement installations in wood or metal door frames and tight installs.
- Comes with Trine's Patented 4-Pin Anchoring System for strength and stability. (See page 23 for details)
- Cavity is completely open which means the 4800 allows for an incremental depth up to a 1" throw - Competitor back plates do not allow for this versatility.
- Built-in electronics automatically allow 11 through 28 AC and DC Voltage input - with surge and kickback protection.
- Contains a one piece locking mechanism with one solenoid. Less parts mean less problems.
- Fail-safe/Fail-secure field selectable. WH fire listing is void when using fail safe action.

#### Standards:

Class A, 3 Hour Single door / frame configuration

- UL10C. Fire Tests of Door Assemblies
- UBC 7-2, Uniform Building Code
- CAN4 S104, Standard Method for Fire Tests of Door Assemblies **NFPA 252**

Issue: 1999/01/01 Standard Methods of Fire Tests of Door Assemblies

- BHMA Grade 1 Electric Strike

### Need an **Installation Tool** See page 51

The best way to mark and drill for the 4800F is the 4850-ITL.

### Electronics allow for PLUG and PLAY capability

<b>Electric Characteristics</b>				
<u>Voltage</u>	Pull In/Hold Amps	<u>Duty</u>	<u>Sound</u>	
12DC	0.566/0.217	Intm./Cont.	Silent	
24DC	0.253/0.099	Intm./Cont.	Silent	
12AC	0.509/0.181	Intm./Cont.	Silent	
16AC	0.405/0.149	Intm./Cont.	Silent	
24AC	0.215/0.087	Intm./Cont.	Silent	

Price: 4800F-32D (Satin Stainless Steel – BHMA630)	\$489
4800F-DKBZ (Dark Bronze Powder Coated – BHMA613E)	\$514
4800F-US4 (Satin Brass – BHMA606) 4800F-US10 (Satin Bronze – BHMA612) 4800F-US10B (Dark Bronze – BHMA613)	\$565
4800F-32 (Polished Stainless Steel – BHMA629) 4800F-US3 (Bright Brass – BHMA605)	\$580



### THE ONE BOX SOLUTION FOR RIM PANIC EXIT DEVICES



- For use with surface mounted rim exit devices with up to a 1" throw.
- Cavity is completely open which means the 4850 allows for an incremental depth up to a 1" throw -Competitor back plates do not allow for this versatility.
- Built-in electronics automatically allow 11 through 28 DC voltage input – with surge and kickback protection
- Comes with Trine's Patented 6-Pin Anchoring System for strength and stability. (See page 23 for details)
- Contains a one piece locking mechanism with one solenoid – less parts mean less problems.
- Fail-safe/Fail-secure field selectable.
- BHMA Grade 1 Electric Strike

### **Need an Installation Tool**


See page 51

The best way to mark and drill for the 4850 is the 4850-ITL.

<b>Electric</b>	Electric Characteristics				
	Pull In/Holding				
<u>Voltage</u>	<b>Current/Amps</b>	<u>Duty</u>	<b>Sound</b>		
12DC	0.500/0.178	Intm./Cont.	Silent		
16DC	0.385/0.131	Intm./Cont.	Silent		
24DC	0.255/0.084	Intm./Cont.	Silent		

Price: 4850-32D (Satin Stainless Steel – BHMA630)	\$495
4850-DKBZ (Dark Bronze Powder Coated – BHMA613E)	\$525
4850-US4 (Satin Brass – BHMA606) 4850-US10 (Satin Bronze – BHMA612) 4850-US10B (Dark Bronze – BHMA613)	\$571
4850-32 (Polished Stainless Steel – BHMA629) 4850-US3 (Bright Brass – BHMA605)	\$584
See Page 23 for options.	

### The 4850



3 Spacers included, 6 Thicknesses created, 1 Box solution provided.



### THE LOW CURRENT DRAW SOLUTION FOR RIM PANIC EXIT DEVICES

### The 4850PoE & LCD

Low Current Draw means smaller or no additional power supply is required for most installations.

Electric Characteristics					
<u>Item</u>	<u>Voltage</u>	<u>Amps</u>	<u>Watts</u>	<u>Duty</u>	<u>Sound</u>
4850PoE	12DC	0.260	3.12	Intm./Cont.	Silent
4850LCD	24DC	0.135	3.24	Intm./Cont.	Silent
Other surface	Other surface mounted <b>Don't Forget Amperage</b>				
strikes start	at:			Drop! Co	mpensate_
	12DC	0.450	5.40	ე <u>with a Lo</u>	w Current
	24DC	0.250	6.00	Draw Draw	Strike.



_		
D	rice	

1 11001	
4850PoE-32D (Satin Stainless Steel – BHMA630)	\$495
4850PoE-DKBZ (Dark Bronze Powder Coated – BHMA613E)	\$525
<b>4850PoE-US4</b> (Satin Brass – BHMA606) <b>4850PoE-US10</b> (Satin Bronze – BHMA612) <b>4850PoE-US10B</b> (Dark Bronze – BHMA613)	\$571
4850PoE-32 (Polished Stainless Steel – BHMA629) 4850PoE-US3 (Bright Brass – BHMA605) See Page 23 for options.	\$584



### THE 'BOLT' STRIKE SOLUTION THE LATCHBOLT MONITORING SOLUTION



### 4801 - "Bolt" Strike

- For use with the Yale Squarebolt® or Corbin Russwin Securebolt™ in new or replacement installations with wood or metal door frames.
- Use with surface mounted rim device with up to 1" throw.
- Cavity Opening Height: 117/32"
   Width: 15/32"
- 6-Pin Anchor system provided to handle the toughest installations.
- Electronics and BHMA rating same as the 4800F
   see page 19.





# Price: 4801-32D (Satin Stainless Steel – BHMA630) \$520 4801-DKBZ (Dark Bronze Powder Coated – BHMA613E) \$545 4801-US4 (Satin Brass – BHMA606) 4801-US10 (Satin Bronze – BHMA612) \$594 4801-US10B (Dark Bronze – BHMA613) 4801-32 (Polished Stainless Steel – BHMA629) 4801-US3 (Bright Brass – BHMA605) \$599

Latchbolt Monitoring (LB Option)



- . Cingle note doub
- Single pole, double throw, form "C" Relay, rated at 1-amp at 12-24 AC-DC
- N/O and N/C relay contacts
- Module power source
- 12-24 DC
- Current consumption is:

   12v: standby 12.7ma
   activate 22.8ma

   24v: standby 19.4ma
   activate 34.4ma
- All other features are the same as the base model.

Price: Add "LB" to any 4800 series	add \$99 <sup>.00</sup>
electric strike	to the price of the base unit.
Example: • 4800FLB-32D	

4850LB-10B

4801LB-32



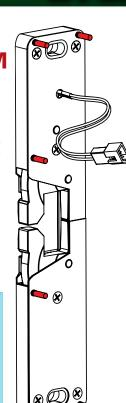
### 4800 Series Accessories & Patented Anchoring System

### PATENTED ANCHORING SYSTEM

- Included in every 4800 series strike.
- Prevents strike from shifting on the frame for the most secure installation.
- Two center pins suggested for installs in high traffic locations.

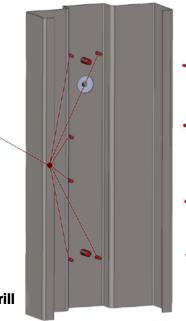


The best way to mark and drill for the 4800 series is the 4850-ITL.



 The Anchor System provides up to six additional points of contact for the toughest installations.

- The 4850 can have a total 8 points of connection between the frame and strike for maximum strength.
- Anchoring pins are
   .128" diameter. A #30 drill bit is recommended.



THE CONFIGURATION IS YOUR CHOICE

### **4800 Series Accessories**

### **MWH-5**

REMOVABLE MULLION WIRE HARNESS FOR 4800 SERIES ELECTRIC STRIKES Contains:	Price:
<ul> <li>(1) 5' Wire for mullion with male/female connectors.</li> <li>(1) Male connector &amp; (1) Female connector.</li> <li>(1) Mullion cap, &amp; (1) Wire adhesive.</li> <li>(4) Wire caps</li> <li>(1) Wire tie</li> </ul>	\$20
4850-AK: ACCESSORIES KIT Contains:  • (1) Fail safe plunger with spring & (1) Fail safe cam.  • (6) Anchoring pins.  • (1) Wire connector  • (2) 1/4-20 x 1" UH Cap socket mounting screws	\$25
4800-AK: ACCESSORIES KIT Contains: • (1) Fail safe plunger with spring • (4) Anchoring pins. • (1) Wire connector • (2) 1/4-20 x 1" UH Cap socket mounting screws • (2) Wire caps	\$25
4800-SS: TWO 1/16" SPACER PLATES IN 32D 4800-SS-DKBZ: TWO 1/16" SPACER IN DARK BRONZE 613E Fits all 4800 Series Electric Strikes	\$25 \$34
4850-SS: 1/4" SPACER PLATE IN 32D 4850-SS-DKBZ: 1/4" SPACER IN DARK BRONZE 613E Fits all 4800 Series Electric Strikes	\$40 \$49



### EN400CMRP

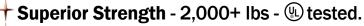
THE GATE "KIT"
FOR ELECTRIC STRIKES

THE ONLY ELECTRIC STRIKE THAT CAN BE CHANGED BETWEEN CYLINDRICAL, MORTISE, AND RIM PANICS



### The Outdoor Electric Strike Solutions EN Sorios

- Contains ONLY 8 total parts.
- Only 1 moving part in the locking mechanism.
- All stainless steel construction.



- Superior Life 1,000,000+ cycles.
- + Superior Application (4) Outdoor rating allows the strike to be used where the competition can not.

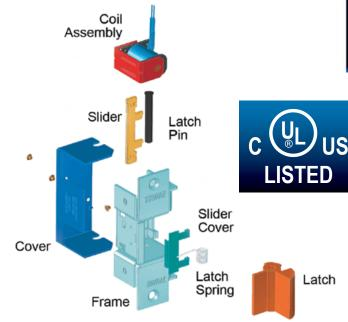
### **Key Features**

- Continuous Duty runs very cool (DC only)
- Durability of 1,000,000+ life cycles
- Fail-secure/Fail-safe is field reversible on DC units (except on 430 & 435 models)\*
- Left and Right handing is field reversible (except the offset 430 & 435 models)\*
- Units install flush with face of the frame for a clean look.
- Low Current Draw (DC Models\*)
   Voltage & Amp draw is the same across all EN Models

### Po

### **Standards**

- (L) Listed 10C Fire-rated
  - Class A, 3-hour, single swing door (except on 400RP, 800 & 850 models)
- UL 1034 burglary-resistant listed and suitable for outdoor use
- UL 294 (6th Edition) listed
- BHMA 156.31 2001, Grade 1
- NYC MEA 79-01-E



### **HOW TO ORDER**

<u>Please</u> provide the following information to ensure you receive the CORRECT electric strike.

Model # - Voltage - Finish - Handing example: 400 12DC 32D RH

\*Fail Safe Request: Please add "RS" to item# example: 400**RS**-12DC-32D-RH

Add \$15 to list price of base model.

<b>Electric</b>	Charact			
<u>Voltage</u>	<u>Amps</u>	<u>Ohms</u>	<u>Duty</u>	<u>Sound</u>
12AC	0.70	4.5	Intm.	Buzz
24AC	0.37	18.0	Intm.	Buzz
12DC	0.28	43.0	Intm./Cont.	Silent
24DC	0.15	164.0	Intm./Cont.	Silent

### **Wire Lead Color Codes**

Voltage Wire Colors

12AC - Blue & Orange/White || 24AC - Blue & Black/White 12DC - 2 - Orange/White || 24DC - 2 - Black/White

#### **Need an Installation Tool**

See page 51. The best way to mark and cut for the EN400 is the ANSI-ITL.

### **THE OUTDOOR SOLUTION**

FOR CYLINDRICAL, MORTISE, & RIM PANIC EXIT DEVICES





### **EN400CMRP**THE ONE BOX SOLUTION

### THE ONLY ELECTRIC STRIKE SOLUTION ON THE MARKET THAT CAN HANDLE

### CYLINDRICAL, MORTISE, DEADLATCHES, AND RIM PANICS

#### The Flexible 400CMRP Includes:

- A completed strike in the box (see bottom of page for details).
- An additional strike latch to handle mortise, cylindrical, and rim panic strikes.
- The EN400-Gatebox Mount the strike anywhere.
- The EN-24DC-CA change voltage in the field.
- Fail safe/Fail secure field reversible.
- Always Low Current Draw



#### **EN400-Gatebox**

Install the EN400CMRP anywhere on the frame or post.

Steel gatebox is unfinished.

### **Price:**

**400CMRP-32D** (Satin Stainless Steel – BHMA630) - unit comes as a 400-12DC-32D-RH; RP (rim panic) latch and 24DC coil are in the box.

**400RPCM-32D** (Satin Stainless Steel – BHMA630)

- unit comes as a 400RP-24DC-32D-RH; CM (cylindrical/mortise) latch and 12DC coil are in the box.

\$515

Aluminum gatebox available (see pg 31)





### The Outdoor Electric Strike Solutions

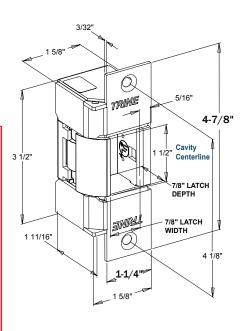
### **EN Series**

### **EN400**



- Use with Cylindrical and Mortise Locks.
- Perfect for exterior doors and gates.
- Latch Shim Kit provided for horizontal cavity adjustment.
- Field reversible handing -remember to pick a specific hand when ordering to save time.

Price: Re	efer to pg 25 for "How to	Order"
400-32D		\$420
(Satin Stainless Ste	eel - BHMA630)	
The following	finishes are:	\$475
• 400-US3 (Brig • 400-US4 (Sa	ght Brass – BHMA605) tin Brass – BHMA606)	
• 400-US10 (S	Satin Bronze - BHMA612)	
• 400-0510B • 400-32 (Polish	(Dark Bronze – BHMA613) ned Stainless – BHMA629)	
1000=(:0		
EN400-Gatebox (Steel Gatebox, unfinished	\$40 EN400-Gatebox-AL (Aluminum Gatebox)	\$65



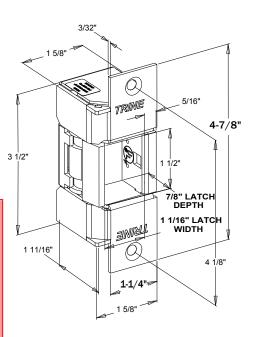
### EN400RP



(Not UL 10C listed)

- Use with rim panic devices
- Perfect for exterior doors and gates.
- Field reversible handing remember to pick a specific hand when ordering to save time.
- The Outdoor Rim Panic Solution

Price:	Refer to p	g 25 for "H	ow to Order"
400RP-32 (Satin Stainle	<b>2D</b> ss Steel – BHM	MA630)	\$420
<ul><li>400RP-</li><li>400RP-</li><li>400RP-</li><li>400RP-</li></ul>	ving finishe US3 (Bright Bra US4 (Satin Bra US10 (Satin E US10B (Dark 32 (Polished St	ass – BHMA605 ass – BHMA606 Bronze – BHMA6 Bronze – BHMA	) 612) A613)
EN400-Gate (Steel Gatebox, ur	- UT	O EN400-Gate (Aluminum Gat	



### The Outdoor Electric Strike Solutions

### **EN Series**



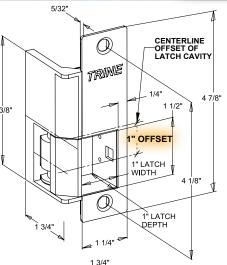
### **EN430 - CAVITY CENTERLINE** OFFSET 1"

LH shown

For new or replacement installations in metal jambs. Use with mortise lock latchbolts with up to 7/8" throw without relocating centerline. Based on 1/8" door gap.

Latch Shim Kit provided for horizontal cavity adjustment.

Designed to work with Schlage L Series, Sargent 7700, 8100. & Yale 8700



#### Refer to pg 25 for "How to Order"

### **Price:**

430-32D

\$440

(Satin Stainless Steel - BHMA630)

#### The following finishes are:

• 430-US3

- 430-US4
- BHMA606)
- 430-US10
- BHMA612)
- 430-US10B
- (Dark Bronze **430-32** - BHMA640)

(Polished Stainless - BHMA629)

The EN430 is handed, please specify LH or RH

### LH shown

### EN435 - CAVITY **CENTERLINE OFFSET 3/4"**

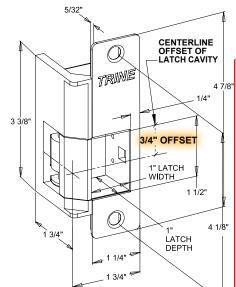


For new or replacement installations in metal jambs. Use with mortise lock latchbolts with up to 7/8" throw without relocating centerline. Based on 1/8" door gap.

Latch Shim Kit provided for horizontal cavity adjustment.

Designed to work with Arrow, Falcon, Sargent 7800, 8200, 9200, Yale 8800

Factory tested by Best® to work with the 45H Series.



#### Refer to pg 25 for "How to Order"

#### Price:

435-32D

\$440

(Satin Stainless Steel - BHMA630)

### The following finishes are:

435-US3

- (Bright Brass BHMA605) 435-US4 - BHMA606)
- 435-US10
- (Satin Bronze BHMA612)
- 435-US10B
- BHMA613)
- 435-32 (Polished Stainless – BHMA629)

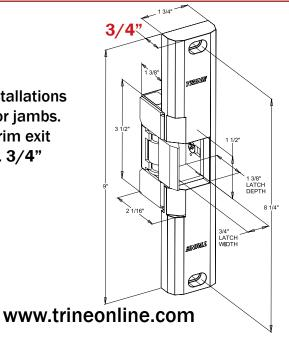
The EN435 is handed. please specify LH or RH

### **EN800 - GREAT FOR OUTDOOR GATES**

For new or replacement installations in wood or metal single door jambs. Use with surface mounted rim exit devices with up to 1" throw. 3/4" thick face plate.

(Not UL 10C Listed)

Works with Rim Panic Exit Devices



#### Refer to pg 25 for "How to Order"

#### Price:

800-32D

\$465 (Satin Stainless Steel - BHMA630)

The following finishes are:

\$510

- 800-US3
- (Bright Brass BHMA605)
- 800-US4
- (Satin Brass BHMA606)
- 800-US10
- Satin Bronze BHMA612)
- 800-US10B
- (Dark Bronze BHMA613) 800-32

(Polished Stainless - BHMA629)



### The Outdoor Electric Strike Solutions

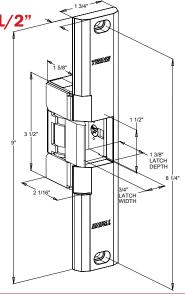
### **EN Series**



For new or replacement installations in wood or metal single door jambs. Use with surface mounted rim exit devices with up to 1" throw. 1/2" thick face plate.

(Not UL 10C Listed)

Works with Rim Panic Exit Devices.



Refer to pg 25 for "How to Order"

#### Price:

850-32D

\$480

(Satin Stainless Steel - BHMA630)

#### The following finishes are:

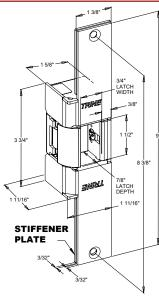
- 850-US3
- \$540
- (Bright Brass BHMA605) **850-US4** - BHMA606)
- 850-US10 - BHMA612)
- 850-US10B
- (Dark Bronze BHMA613)
- 850-32 (Polished Stainless - BHMA629)



### EN950 -- FITS FOLGER ADAM® **310-2 CUTOUT**

For new or replacement installations in metal or wood jambs. Use with mortise exit devices, mortise locks without dead bolts and cylindrical locksets with up to 7/8" throw. Based on 1/8" door gap.

Latch Shim Kit provided for horizontal cavity adjustment.



#### Refer to pg 25 for "How to Order"

#### **Price:**

950-32D

\$475 (Satin Stainless Steel - BHMA630)

The following finishes are:

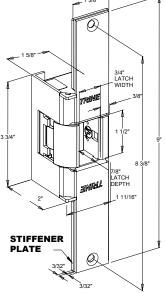
- 950-US3
- \$535
- (Bright Brass BHMA605) **950-US4** 
  - BHMA606)
- 950-US10
- (Satin Bronze BHMA612)
- 950-US10B
- (Dark Bronze BHMA613)
- 950-32
- (Polished Stainless BHMA629)



### EN960 - FITS FOLGER ADAM® 310-2 3/4" CUTOUT

For new or replacement installations in metal or wood jambs. Use with mortise exit devices, mortise locks without dead bolts and cylindrical locksets with up to 7/8" throw. Based on 1/8" door gap.

Latch Shim Kit provided for horizontal cavity adjustment.



#### Refer to pg 25 for "How to Order"

#### Price:

960-32D

\$510

(Satin Stainless Steel - BHMA630)

#### The following finishes are:

• 960-US3

\$560

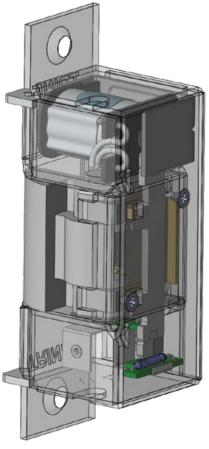
- BHMA605)

- 960-US4
- BHMA606) • 960-US10
- BHMA612)
- 960-US10B (Dark Bronze - BHMA613)
- 960-32
- (Polished Stainless BHMA629)

www.trineonline.com

### **EN Latchbolt Monitoring**





### **Patent Pending**

### The NEW LBSM for the 400, 950, 960

- Latchbolt monitoring utilizes a sealed magnetic reed switch and monitors if the lockset latch is engaged with the strike.
- Strike mechanism monitoring detects whether the strike is in the locked or unlocked position

#### LBM CHARACTERISTICS:

CONTACT FORM: C
CONTACT RATING: 10W

SWITCHING VOLTAGE: 30V MAX AC/DC

SWITCHING CURRENT: 0.5 A

CONTACT RESISTANCE

STATIC: BREAKDOWN VOLTAGE:

OPERATING TEMP: RATE: 150 MILLIOHM 200 VDC -40° - 130° C 2,000,000+ CYCLES





#### **Price:**

Add "LBSM" to model 400, 950, or 960

#### Example:

400LBSM-12DC-32D

add \$99

to the price of the base unit.

### TOUGH-AS-NAILS-GO-ANYWHERE-EN-SERIES

has found a latchbolt monitor that can follow it <u>outdoors</u> and into the elements.

#### **EN-LB -- LATCHBOLT MONITORING**

- Remote central station notification
- Local alarm monitoring relay
- Triggering video surveillance/recording systems
- Active relay for trap door systems

IR optical sensor – Adjustable sensitivity with simple screw adjustment – Single pole, double throw, Form "C" relay, rated at 1-amp at 12-24 AC/DC – N/O and N/C relay contacts – Module power source rating of 12-24VDC

**Current consumption is:** 

0.034 amps at 12VDC & 0.045 amps at 24VDC

### FOR 430 & 435 ONLY

#### **Price:**

Add "LB" to a 430 or 435 electric strike

#### **Examples:**

430LB-12DC-32D

add **\$95** 

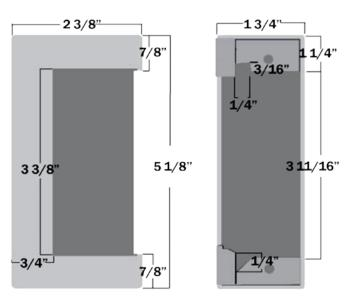
to the price of the base unit.




### **EN Series Accessories**

MODEL LC-100	DESCRIPTION  External unit that operates on 11 through 29 AC/DC input and provides inductive kickback and surge protection. When used with the EN Series, 12DC must be selected and the LC100 must be located within 10' of the electric strike.	Price: \$45
EN-CA-12DC EN-CA-24DC EN-CA-12AC EN-CA-24AC	Coil Assembly (Orange/White Wire Leads) Coil Assembly (Black/White Wire Leads) Coil Assembly (Blue/Orange & White Wire Leads) Coil Assembly (Blue/Black & White Wire Leads)	\$41 \$41 \$41 \$41
EN-SLR-RS TRS EN-TS EN-LSK	(1) Fail Safe Slider for 430/435 Units (2) Tamper-Resistant Torx® #12-24 Screws Trim Skirt (Not for use with 950 & 960) EN Latch Shim Kit for horizontal cavity adjustment.	\$30 \$6 \$20 \$10
ESK-1	<ul> <li>EN Service Kit:</li> <li>(1) Latch spring</li> <li>(2) PFH 12-24x1" mounting screws &amp; (2) PFH 6-32 x 1/8" cover screws</li> <li>(2) Wire nut caps &amp; (1) assembly pin and instruction sheet</li> </ul>	\$10
BZ-12 BZ-24	Buzzer for 12 DC operation Buzzer for 24 DC operation	\$14 \$14
EN400-Gatebox	The weldable gate box solution for use with the EN400 & EN400RP Outdoor rated electric strikes. (Steel gatebox is Not Finished).	\$45
EN400-Gatebox-AL	The aluminum gate box solutution for use with the EN400 & 400RP.	\$75


EN400-Gatebox & EN400-Gatebox-AL Dimensions



# THE ONE BOX SOLUTION THE SMALLEST ELECTRIC STRIKE IN THE WORLD



THE \*NEW\* 323478F-LC FIRE RATED CYLINDRICAL LOCK SOLUTION



THE SMALLEST
ELECTRIC STRIKE
IN THE WORLD
IS NOW FIRE RATED



### Only 1" Total Backset 3000 Series

### **Key Features**

- GRADE 1
- Accepts up to 5/8" latch throw
- 500,000 + life cycles
- **1,500 + lbs. holding force** (1,200 lbs. for 334, 3234W)
- Dynamic Force 70 ft/lb.
- Fail-secure standard action (unlocks with power)
- Fail-safe Option "RS" (locks with power)

### **Standards**

- BHMA A156.31
- BHMA Grade 1 All models (except 334)
- BHMA Grade 2 334

Note: 3000 series not recommended for use on uncovered exterior doors.

### LC100

Install it up to 15' away from the mechanism.

An external line conditioner regulating input voltages, 11-29 AC/DC, and conditions the output for the activation period. Reduces holding voltage for continuous operation and reduced heat. Provides current/voltage surge & kickback protection.

Price:

### **Options**

Piezo Buzzer for "Standard Models"

- BZ-12: Audible buzzer for 12DC power
- BZ-24: Audible buzzer for 24DC power Piezo Buzzer for "LC Models"
- BZ-6: Audible buzzer for 6DC power



\$14

3000-AK: Accessories Kit for the 3000 series:

Includes: (2) 1/8" strike shims. (2) 1/16" faceplate shims

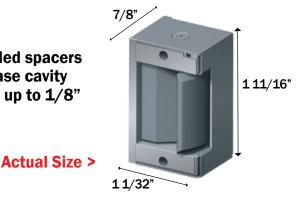
(2) 1/8" Horizontal adjustment tabs. (2) Long faceplate screws. (2) Short faceplate screws.

Price: \$20

MODEL 3012 3024	VOLTAGE 12VDC 24VDC	CURRENT/AMPS .480 .240	<u>OHMS</u> 25 100	<b>DUTY</b> Intermittent Intermittent	SOUND Silent Silent	WIRE COLOR Blue White
MODEL	<b>VOLTAGE</b>	PULL IN/HOLD AMPS	<u>OHMS</u>	<u>DUTY</u>	SOUND	<b>WIRE COLOR</b>
	12VDC	.743/.298	13	Intermittent/Continuous	Silent	Red
30LC/	12VAC	.715/.277	13	Intermittent/Continuous	Silent	Red
30RS	24VDC	.397/.170	13	Intermittent/Continuous	Silent	Red
30K3	24VAC	.378/.173	13	Intermittent/Continuous	Silent	Red

### 3012 & 3024 Mechanism

**Included spacers** increase cavity depth up to 1/8"



<u>Model</u>	<u>Voltage</u>	<u>Function</u>	<u>Duty</u> Intermittent Intermittent	Price:
3012	12DC	Fail Secure	Intermittent	\$145
3024	24DC	Fail Secure	Intermittent	\$145

### 30LC & 30RS Mechanism



The LC100 can be used on the 30LC & 30RS ONLY andplaced up to 15' feet away!

<u>ltem</u>	<u>Voltage</u>	<b>Function</b>	<u>Duty</u>
<b>30LC</b>	11-29AC/DC	Fail Secure	Continuous
<b>30RS</b>	11-29AC/DC	Fail Safe	Continuous

Price: \$179

### SMALLEST ELECTRIC STRIKE IN THE WO



### 323478F-LC

### **FORGING NEW SOLUTIONS**

- 1" Total Backset
- 1/8" Horizontal Adjustment
- All stainless steel construction
- 12-24 AC & DC surge & kickback protection
- Includes LC100 & Trim skirt (CCFP)





### Standards:

- 3-hour fire rated UL10C. Fire Tests of Door Assemblies.
- ANSI/BHMA A156.31-2007

NOTE: WH fire listing is void when using fail safe action.

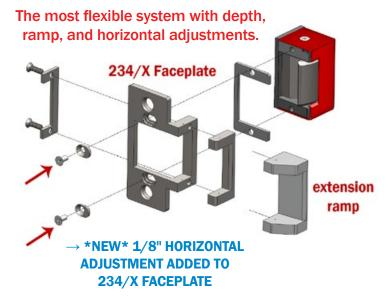


### **Need an Installation Tool** See page 51

The best way to mark and cut the 323478F-LC use the **ANSI-ITL** 

Refer to pg 33 for electrical characteristics.

Price: 323478F-LC-32D (Satin Stainless Steel – BHMA630)	\$399
323478F-LC-DKBZ (Dark Bronze Powder Coat)	\$419



### 323478FX-LC

- As above.
- **Contains the 478X-375 Faceplate for** Timely®/Redi®/Raco Frames (instead of the 478 Faceplate.)

Refer to pg 33 for electrical characteristics.

Price: 323478FX-LC-32D (Satin Stainless Steel – BHMA630)	\$409
323478FX-LC-DKBZ (Dark Bronze Powder Coat)	\$429







FOR CYLINDRICAL LOCKS

**323478LC KIT** 

### 323478LC Includes:

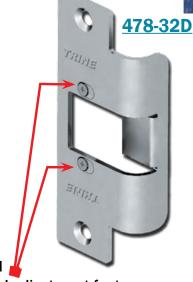
**30LC** 

- (1) 234-26D 2 3/4" Faceplate
- (1) 234X-375-26D 2 3/4" Faceplate with extended ramp
- (1) 478-32D 47/8" Faceplate
- (1) 478-CCFP Compeitor Cutout Filler Plate
- (1) 30LC 11-29 AC & DC Mechanism



For the smallest electric strike cutout!

**Price:** 



\$230

478-CCFP

Covers the cutout left by competitor strikes. See pg 36 for more details



Designed for Timely®/Redi® Frames. Great for Wood!

**Patented** 

horizontal adjustment feature - guaranteed not to move!

#### **Need an Installation Tool**

See page 51 The best way to mark and cut in the 323478-LC is the ANSI-ITL.

FOR DEADLATCHES AND ALUMINUM FRAMES

### **3258458LC KIT**

Finishes: 3258458LC-ALUM (Aluminum Powder Coat)

**Price:** 

3258458LC-DKBZ (Dark Bronze Powder Coat) \$260

### 3258458LC Includes:

- (1) 258 2 3/4" Faceplate
- (1) 458LH 4 5/8" Left Handed Faceplate
- (1) 458RH 4 5/8" Right Handed Faceplate
- (1) 30LC 11-29 AC & DC Mechanism

80% LESS FRAME CUTTING.

Smallest aluminum solution available - Great for glass store fronts

Fills frame preparation for many Adams Rite® Locks without relocating tabs.





**258** 



See page 40 for cut out details.

www.trineonline.com





**478** 

Adjustable 4-7/8" ANSI standard faceplate

For new or replacement installation in wood, metal or aluminum frames. Use with cylindrical locksets having up to 5/8" throw, based on 1/8"

door gap.

\*1/8" horizontal adjustment guaranteed to never move.

60% LESS CUTTING of

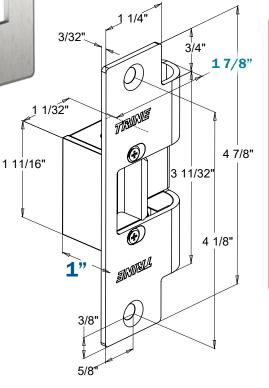
478-CCFP

**INCLUDED WITH THE 478 FACEPLATE! Competitor Cutout Filler Plate** 

Stainless plate designed to fill in the hole left by competitor models.

Frame Face for ANSI 4 7/8" pre-prep frames.

No ugly black ramp!



ш	и	ים	
		┖.	

478-32D (Satin Stainless Steel – BHMA630)	\$34
478-32 (Polished Stainless Steel – BHMA629)	\$58
478-US10B	\$50
(Dark Bronze - BHMA613) 478-US3	\$64
(Bright Brass – BHMA605) <b>478-US4</b>	\$52
(Satin Brass - BHMA606)	<b>332</b>
RD (Radiused Corners)	add \$5

478RO and 478LO (drop plates) are same cost as above.

Match with any 3000 Mechanism: 3012, 3024, 30LC, 30RS

### **Need an Installation Tool**

See page 51 The best way to mark and cut in the 323478-LC is the ANSI-ITL.

36

www.trineonline.com



# ELECTRIC STRIKE IN THE WORLD

## 478X-375

Adjustable Extended Lip Faceplate



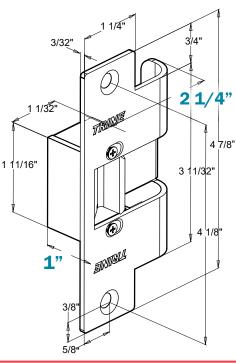
Frame features an extended ramp to accommodate additional face of Timely®/Redi®/Raco® frames. Use with cylindrical locksets and deadlatches having up to 5/8" throw, based on 1/8" door gap.

Provides a finished look for wood frames with trim.

Made for Timely® / Redi® / Raco® **Frames** 

> **Need Fire** Rated? See pg 34 for the 323478FX-LC 3 hour fire rated version





### **GOODBYE UNATTRACTIVE BLACK RAMPS!**

- Extended ramp (.375") accommodates snap-on additional frame face of Timely® & Redi® Frames.
- Eliminates traditional 4 7/8" ANSI strike cutting and black ramp extensions.
- 1/8" Horizontal Adjustments help prevent door pre-load.

See page 43 for wood and metal frame preps.

### Price: 478X-375-32D \$48 (Satin Stainless Steel - BHMA630) 478X-375-US10B \$64 (Dark Bronze - BHMA613) **478X-375-US3** \$71 (Bright Brass - BHMA605) **RD** (Radiused Corners) add \$5 Match with any 3000 Mechanism: 3012, 3024, 30LC, 30RS

### 478L0 / 478R0 Faceplate

Same dimensions as 478 - except 3/16" cavity offset.

**Accommodates for door sag.** 60% LESS FRAME CUTTING of Frame Face for ANSI 4 7/8" pre-prep frames. The strike opening on this face plate is **offset by 3/16**" from the center to accommodate door sag for the 478 (just change faceplates, and use the same mechanism)

See page 36, the 478, for pricing and finish.

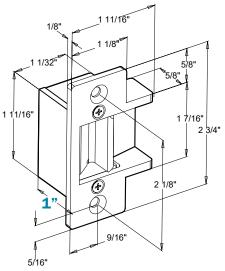
# THE 3000 SERIES





### 234 Faceplate -Smallest Electric Strike in the World

For new or replacement installations in metal frames. Use with cylindrical locksets having up to 5/8" throw, based on 1/8" door gap.



Price:	
234-26D (Satin Chrome - BHMA651) 234-US10B (Dark Bronze - BHMA613) 234-US3 (Bright Brass - BHMA605) 234-US4 (Satin Brass - BHMA606)	\$23 \$26 \$34 \$26

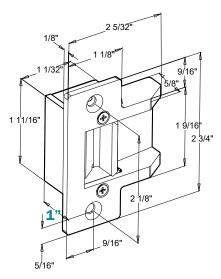
Match with any 3000 Mechanism: 3012, 3024, 30LC, 30RS



## 234X-375 Extended Faceplate

Standard ANSI prep features an extended ramp to accommodate additional face of Timely®/Redi®

frames. Ramp is extended 3/8". For new or replacement installations. Use with cylindrical locksets having up to 5/8" throw, based on 1/8" door gap.



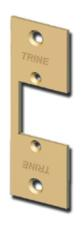
### **Price:**

234X-375-26D (Satin Chrome - BHMA651) 234X-375-US10B (Dark Bronze - BHMA613) 234X-375-US3 (Bright Brass - BHMA605) \$38

Match with any 3000 Mechanism: 3012, 3024, 30LC, 30RS

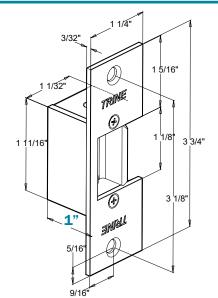
## Great for wood frames!

### Made for Timely®/Redi® Frames



### 334 Faceplate

For new or replacement installations in wood frames. Use with cylindrical locksets with up to 5/8" throw, based on 1/8" door gap.



### **Price:**

334-26D (Satin Chrome – BHMA651) 334-US3 (Bright Brass – BHMA605) 334-US4 (Satin Brass – BHMA606)

Match with any 3000 Mechanism: 3012, 3024, 30LC, 30RS

www.trineonline.com



# THE 3000 SERIES

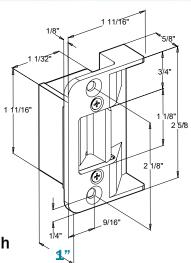


### 258 Faceplate

80% less frame cutting when compared to typical 4 7/8" electric strike installations.

For new or replacement installations in aluminum frames. Use with 4510.

4710 & 4750 Adams Rite® dead latches. Replaces 4502 strike plate with slight modification.



### **Price:**

258-26D

(Satin Chrome – BHMA651) **258-US10B** (Dark Bronze – BHMA613)

\$33

\$30

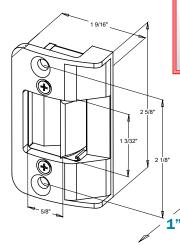
Match with any 3000 Mechanism: 3012, 3024, 30LC, 30RS



### **258RD Radius Faceplate**

80% less door cutting when compared to typical 4 7/8" electric strike installations.

For new or replacement installations in aluminum doors. Use with 4510, 4710 & 4750 Adams Rite® dead latches. Replaces 4502 & 4900 strike plate with slight modification.



### **Price:**

258RD-26D (Satin Chrome – BHMA651) 258RD-US10B (Dark Bronze – BHMA613)

\$30 \$33

Match with any 3000 Mechanism: 3012, 3024, 30LC, 30RS



Radius of faceplate matches the radius surface of the door.



### 458 Faceplate

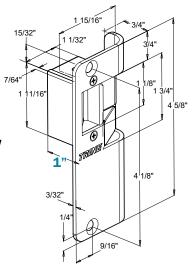


RH-Right Handed Strike Shown

### 80% LESS FRAME CUTTING.

Fills the frame preparation of Adams Rite® MS Locks without relocating tabs for 6 7/8" electric strikes. For new or replacement installations in aluminum frames.

Replaces Adams Rite® 4730/4501 strike plate with slight frame modification.



### **Price:**

458-ALUM
(Aluminum Powder Coat)
458-DKBZ
(Dark Bronze Powder Coat)

\$54 \$54

Match with any 3000 Mechanism: 3012, 3024, 30LC, 30RS

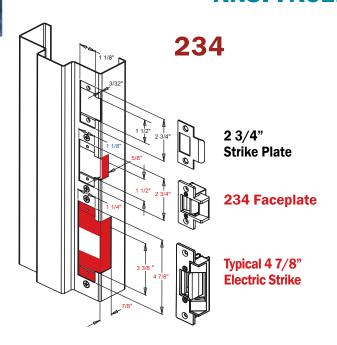
\*\*Must Specify Handing\*\*
RH or LH

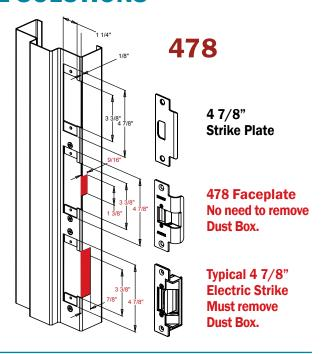
Note: Faceplates are now powder coated.

### LESS CUTTING IS BETTER THE 3000 SERIES



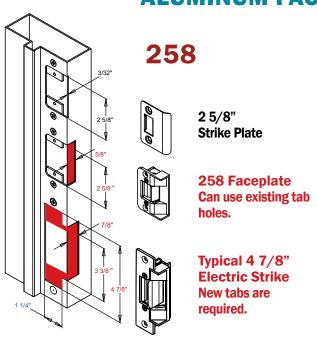
### **ANSI FACEPLATE SOLUTIONS**

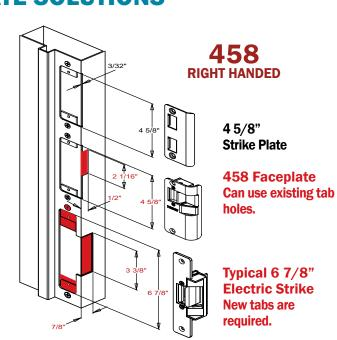




### **RED ON DIAGRAMS = AMOUNT OF CUTTING**

### **ALUMINUM FACEPLATE SOLUTIONS**





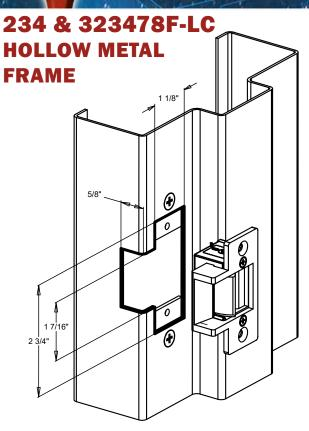
3000 SERIES STRIKES REDUCE AMOUNT OF LABOR, TIME, AND MATERIAL LOST ON DOOR FRAME

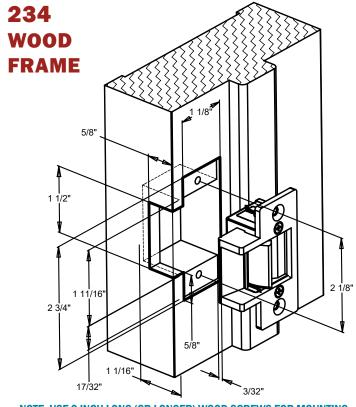
Note: 3000 series strikes not recommended for use on uncovered exterior doors.

www.trineonline.com

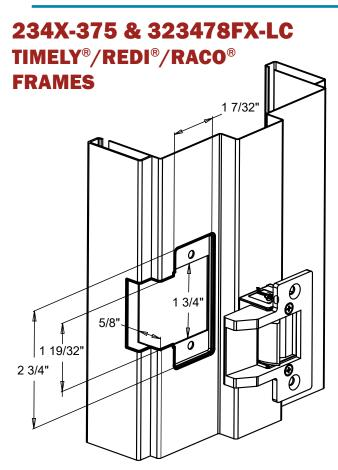


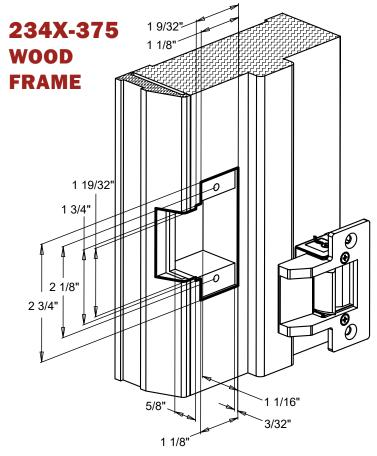
# FRAME PREPS THE 3000 SERIES





NOTE: USE 2 INCH LONG (OR LONGER) WOOD SCREWS FOR MOUNTING.



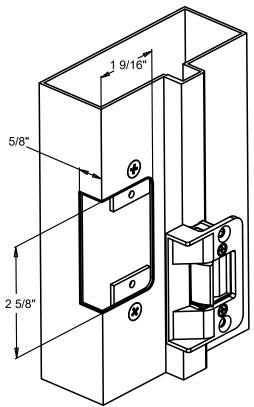


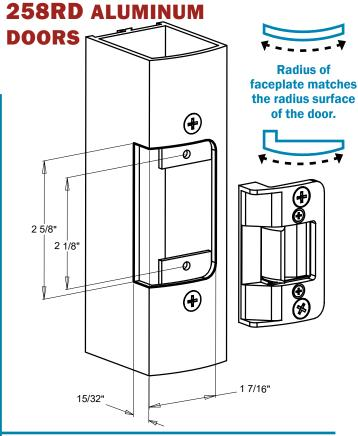
NOTE: USE 2 INCH LONG (OR LONGER) WOOD SCREWS FOR MOUNTING.

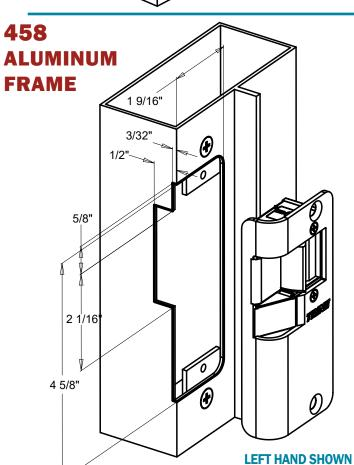
# FRAME PREPS THE 3000 SERIES

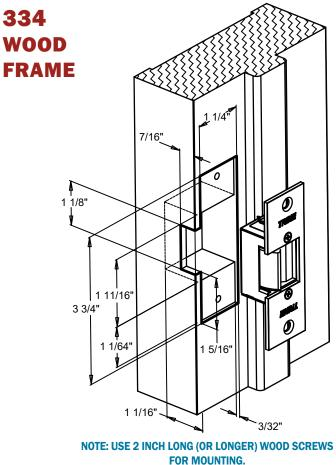


### **258 ALUMINUM FRAME**



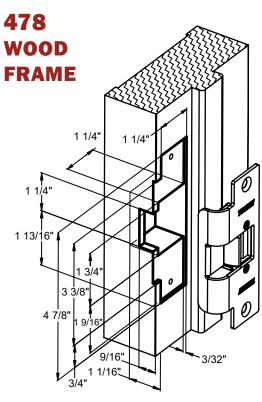




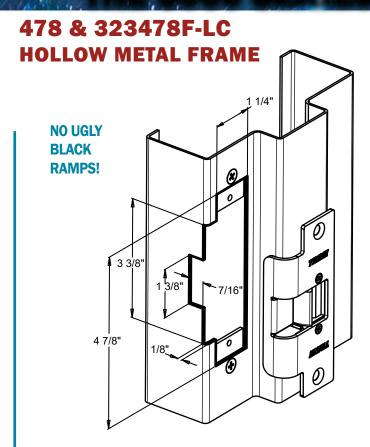


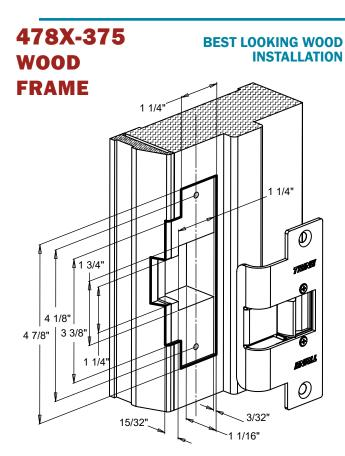


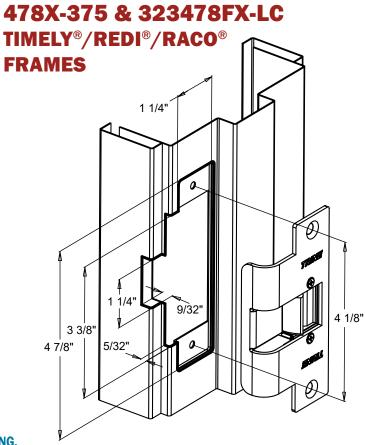
# FRAME PREPS' THE 3000 SERIES



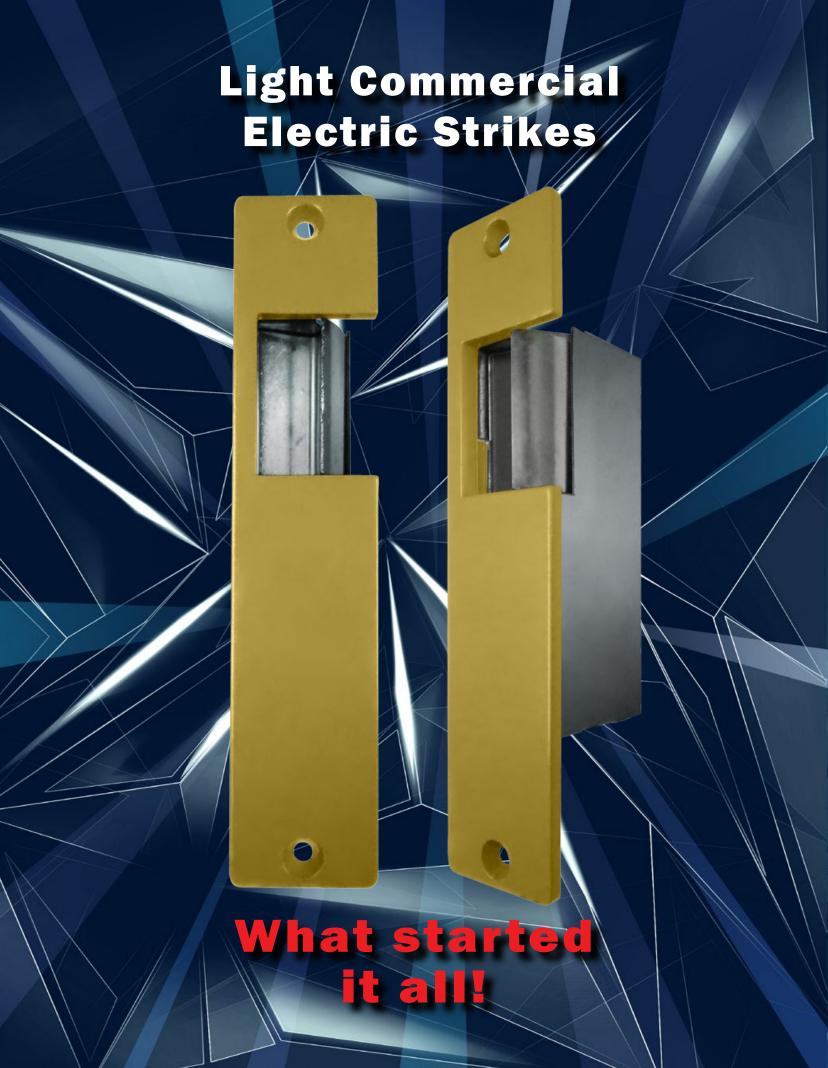
NOTE: USE 2 INCH LONG (OR LONGER) WOOD SCREWS FOR MOUNTING.







NOTE: USE 2 INCH LONG (OR LONGER) WOOD SCREWS FOR MOUNTING.



# Light Commercial Electric Strikes

### 00 Series

### **FEATURES**

- Durability 500,000 Life Cycles
- Holding Force 1000 lbs
- Only 1 Moving Part Locking Mechanism
- Non-Handed Operation
- Heavy Duty Latch Spring
- Fail Secure-Standard Action (Unlocks with Power)

<u>Voltage</u>	<u>Amps</u>	<u>Ohms</u>	<u>Sound</u>	<u>Duty</u>	Wire Color
8-16VAC/4-6VDC	1.3-2.7	1.4	Buzz	Intermittent	Black
12VDC	0.40	30.0	Silent	Continuous	Red/White
24VAC	1.40	4.7	Buzz	Intermittent	Red
24VDC	0.19	125.0	Silent	Continuous	Black/White



### 001

For use in new or replacement installations in wood and metal jambs. For use with locksets having up to 5/8" throw, based on 1/8" door gap.

Face Plate 5-7/8" x 1-1/4" - Mortise Backset 1-9/16" - Cavity Depth 1/2" - Cavity Width 9/16" - Cavity Height 1-1/2"

Price: 001 (Brass Powder Coated) 001C (Satin Chrome – BHMA651)	\$51 \$58
RS (Fail Safe) - For DC Models only.	add \$20



### 002

For use in new or replacement installations in wood and metal jambs. Auxiliary lever ramps for use with locksets which contain dead locking levers. Use with locksets having up to 5/8" throw, based on 1/8" door gap.

Face Plate 7-15/16" x 1-7/16" – Auxiliary Ramp 2-7/8" – Mortise Backset 1-9/16" – Cavity Depth 1/2" – Cavity Width 9/16" – Cavity Height 1-1/2"

Price:		
(Aluminum Powder Coated)		\$82
002DB (Dark Bronze Powder Coated)		\$87
RS (Fail Safe) - For DC Models only.	add	\$20



### 003

For surface mount installations on wood or metal jambs for in swinging applications with surface mount. Use with locksets and night latches having up to 5/8" throw, based on 1/8"door gap. When mounted on a pair of doors, strike is mounted to the inactive leaf.

Surface Mount - Case 4-11/16" x 1-1/4" - Cavity Depth 1/2" - Cavity Width 9/16" - Cavity Height 1-1/2"

Price:	
003 (Grey Moulded Cover)	\$91
RS (Fail Safe) - For DC Models only.	add <b>\$20</b>



### 004

For new or replacement installations in wood jambs. Use with locksets with individual dead bolts. **Dead bolts cannot be released electrically.** Use with locksets having up to 5/8" throw, based on 1/8" door gap.

Face Plate 6-1/4" x 1-3/8" – Dead bolt Knockouts Top & Bottom 1-11/16" x 9/16" – Mortise Backset 2-3/4" – Cavity Depth 1/2" – Cavity Width 9/16" – Cavity Height 1-1/2"

Price:	
004 (Brass Powder Coated)	\$95
004C (Satin Chrome – BHMA651)	\$100
004DB (Dark Bronze Powder Coated)	\$100
RS (Fail Safe) - For DC Models only.	add <b>\$20</b>

### 00 Series





### 005

For use in replacement installations in wood jambs and iron gates. Use with bored cylindrical locksets having up to 5/8" throw, based on 1/8" door gap.

Face Plate 3-1/2" x 1-3/8" – Mortise Backset 2-3/4" – Cavity Depth 1/2" – Cavity Width 9/16" – Cavity Height 1-1/2"

Price:	
005 (Brass Powder Coated) 005C	\$62
(Satin Chrome - BHMA651)	\$68
RS (Fail Safe) - For DC Models only.	add <b>\$20</b>



### **HD005**

Screwed-on Faceplate and reinforced Latch Pin provide additional strength for **HEAVY DUTY** installations.

For use in replacement installations in wood jambs and iron gates. Use with bored cylindrical locksets having up to 5/8" throw, based on 1/8" door gap.

Face Plate 3-1/2" x 1-3/8" – Mortise Backset 2-3/4" – Cavity Depth 1/2" – Cavity Width 9/16" – Cavity Height 1-1/2"

Price:	
HD005 (Brass Powder Coated)	\$80
HD005C (Satin Chrome – BHMA651)	\$86
RS (Fail Safe) - For DC Models only.	add <b>\$20</b>



#### **S005**

For use in replacement installations in wood jambs and iron gates. Use with bored cylindrical locksets having up to 3/4" throw, based on 1/8" door gap.

Face Plate 3-1/2" x 1-3/8" - Mortise Backset 2-7/8" - Cavity Depth 5/8" - Cavity Width 23/32" - Cavity Height 1-1/2"

Price:	
\$005 (Brass Powder Coated)	\$72
S005C (Satin Chrome - BHMA651)	\$79
RS (Fail Safe) - For DC Models only.	add <b>\$20</b>



#### 006

For surface mount installations on metal or wood jambs, for in swinging applications. Use with locksets or night latches having up to 5/8" throw, based on 1/8" door gap. When mounted on a pair or doors, strike is mounted to the inactive leaf.

Case 2-1/8" x 1-3/16" - Surface Mounted - Die Cast Housing - Cavity Depth 1/2" - Cavity Width 1/2" - Cavity Height 1-3/8"

Price:	
006 (Brass Powder Coated)	\$99
RS (Fail Safe) - For DC Models only.	add <b>\$20</b>



### 007

For use in new or replacement installations in wood jambs. Use with locksets having up to 3/4" throw, based on 1/8" door gap.

Face Plate 4-7/8" x 1-1/4" - Mortise Backset 2-7/8" - Cavity Depth 5/8" - Cavity Width 3/4" - Cavity Height 1-1/2

Price:	
007 (Brass Powder Coated) 007C	\$99
(Satin Chrome – BHMA651)	\$104
RS (Fail Safe) - For DC Models only.	add <b>\$20</b>

### **FEATURES**

- Durability 300,000 Life Cycles
- Holding Force 1200 lbs
- Solid Brass Locking System
- Cast Steel Latch
- Heavy Duty Latch Spring

<u>Voltage</u>	Current/Amp	s Ohms	<u>Sound</u>	<u>Duty</u>
10-16VAC	0.60 - 0.90	10.0	Buzz	Intermitten
12VDC	0.50	10.0	Silent	Intermittent
24VAC	0.42	47.0	Buzz	Intermittent
24VDC	0.20	119.0	Silent	Continuous



### 012

For new or replacement installations in metal jambs. Use with locksets having up to 5/8" throw, based on 1/8" door gap.

- Face Plate 4-7/8" x 1-1/4"
- Mortise Backset 1-5/8"
- Cavity Depth 9/16"
- Cavity Width 9/16"
- Cavity Height 1-1/2"

Price:	
012 (Brass Powder Coated)	\$118
012C (Satin Chrome – BHMA651)	\$122
RS (Fail Safe) - 24DC Model only.	add <b>\$30</b>

### **FEATURES**

- Miniature Design
- Die Cast Case
- · Solid Cast Latch Chrome Plated
- Non-Handed
- Heavy Duty Latch Spring

<u>Voltage</u>	Current/Amps	<u>Ohms</u>	<u>Sound</u>	<u>Duty</u>
10-16VAC	0.82 - 1.44	6.8	Buzz	Intermittent
12VDC	0.184	65.0	Silent	Continuous
24VAC	0.895	14.0	Buzz	Intermittent
24VDC	0.100	240.0	Silent	Continuous



### 014

For new or replacement installations in metal jambs. Use with locksets having up to 5/8" throw, based on 1/8" door gap.

- Face Plate 2-3/4" x 1-1/8"
- Mortise Backsét 1-1/4"
- Cavity Depth 1/2"
- Cavity Width 5/8"
- Cavity Height 1-1/8"

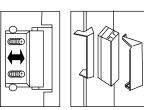
Price:	
014 (Brass Powder Coated) 014C (Satin Chrome – BHMA651)	\$94 \$ <b>100</b>

# The Adjustable 2000 Series



#### **FEATURES**

- Allows adjustment for wider latch bolts
   & poorly aligned doors & locksets
- 1/8" Horizontal Latch Adjustment
- Releases Under Slight Door Preload
- Life Cycles 500,000
- Holding Force 900 lbs
- Solid Cast Latch Chrome Plated
- Non-Handed Operation



<u>Voltage</u> <u>Current/Amps</u>		<u>Ohms</u>	<u>Sound</u>	<u>Duty</u>	
	6-14VAC	0.44 - 1.10	8.5	Buzz	Intermittent
	6-14VDC	0.70 - 1.60	8.5	Silent	Intermittent
	16-24VAC	0.22 - 0.33	50.0	Buzz	Intermittent
	16-24VDC	0.32 - 0.47	50.0	Silent	Intermittent
_	12VDC	0.200	60.0	Silent	Continuous
	24VDC	0.12	120.0	Silent	Continuous



### 2001

For use in new or replacement wood or metal jamb installations with locksets having up to 5/8" throw, based on 1/8" door gap.

Face Plate 5-7/8" x 1-1/4" - Narrow Style Face Plate - Mortise Backset 1-9/16" - Cavity Depth 9/16" - Cavity Width 5/8" - Cavity Height 1-11/16"

NOT AVAILABLE IN FAIL-SAFE FUNCTION. SEE 001 ON PAGE 45

# Price: 2001 (Brass Powder Coated) 2001C (Satin Chrome - BHMA651) \$97

## **2002** For use

For use in new or replacement, aluminum or hollow, metal jamb installations. Auxiliary lever ramps for use with locksets containing dead-locking levers. Use with latch bolts having up to 5/8" throw, based on 1/8" door gap.

Face Plate 7-15/16" x 1-7/16 – Auxiliary Ramp Height 2-7/8" – Mortise Backset 1-9/16" – Cavity Depth 9/16" – Cavity Width 5/8" – Cavity Height 1-11/16"

# Price: 2002 (Aluminum Powder Coated) 2002DB (Dark Bronze Powder Coated) RS (Fail Safe) \$106

- For DC Models only.

add \$20



### **2002WR**

For use in new or replacement, aluminum or hollow, metal jamb installations. Auxiliary lever ramps for use with locksets containing dead-locking levers. Use with locksets having up to 5/8" throw, based on 1/8"door gap.

Steel Face Plate 7-15/16" x 1-7/16 – Auxiliary Ramp Height 3-3/8" – Mortise Backset 1-9/16" – Cavity Depth 9/16" – Cavity Width 5/8" Cavity Height 1-11/16"

Price: 2002WR (Aluminum Powder Coated) 2002WRDB (Dark Bronze Powder Coated)	\$115 \$118
RS (Fail Safe) - For DC Models only.	add <b>\$20</b>



### 2007

For use in new or replacement installations in metal jambs. Fits a standard 4-7/8" ANSI prep with little jamb modification. Use with locksets having up to 5/8" throw, based on 1/8" door gap.

Steel Face Plate 4-7/8" x 1-1/4" - Narrow Style Face Plate - Mortise Backset 1-9/16" - Cavity Depth 9/16" - Cavity Width 5/8" - Cavity Height 1-11/16""

Price:	
2007 (Brass Powder Coated)	\$110
2007C (Satin Chrome - BHMA651)	<b>\$115</b>
(Dark Bronze Powder Coated)	\$115
RS (Fail Safe) - For DC Models only.	add <b>\$20</b>

# Light Commercial Electric Strikes

# The Adjustable 2000 Series



### 2009

For use in new or replacement installations in metal jambs. Centerline of the latch is 3/8" below ANSI centerline for offset applications. Fits a standard 4-7/8" ANSI prep with little jamb modification. Use with locksets having up to 5/8" throw, based on 1/8" door gap.

Steel Face Plate 4-7/8" x 1-1/4" - Narrow Style Face Plate - Mortise Backset 1-9/16" - Cavity Depth 9/16" - Cavity Width 5/8" - Cavity Height 1-11/16"

Price:	
2009 (Brass Powder Coated)	\$118
2009C (Satin Chrome – BHMA651)	<b>\$123</b>
2009DB (Dark Bronze Powder Coated)	\$123
RS (Fail Safe) - For DC Models only.	add \$20

Price:



### 2012

For use in new or replacement,, aluminum or hollow, metal jamb installations with locksets having up to 5/8" throw, based on 1/8" door gap.

Steel Face Plate 4-7/8" x 1-1/4" - Auxiliary Ramp 3-3/8" - Mortise Backset 1-9/16" - Cavity Depth 9/16" - Cavity Width 5/8" - Cavity Height 1-11/16

2012 (Brass Powder Coated) 2012C (Satin Chrome – BHMA651) 2012DB	\$122 \$122
(Dark Bronze Powder Coated)  RS (Fail Safe)	\$122
- For DC Models only.	add \$20



### 2678

For use in new or replacement aluminum, or hollow, metal jamb installations. Auxiliary lever ramps for use with locksets containing dead-locking levers. Useful when converting an MS Lock to a dead latch. Up to 5/8" throw, based on 1/8" door gap.

Face Plate 6-7/8" x 1-1/4" – Auxiliary Ramp 3-3/8" – Mortise Backset 1-9/16" – Cavity Depth 9/16" – Cavity Width 5/8" – Cavity Height 1-11/16"

Price:	
2678 (Satin Aluminum - BHMA 628) 2678-US10B (Satin Bronze - BHMA639)	\$119 \$125
RS (Fail Safe) - For DC Models only.	add <b>\$20</b>

## The 1000 Series

#### **Voltage Current/Amps Ohms Sound Duty FEATURES** Releases Under Slight Door Preload 6-14VAC 0.495 - 1.098.5 Buzz Intermittent Taller latch cavity for easier door alignment. 6-14VDC 0.650 - 1.248.5 Silent Intermittent Life Cycles - 500,000 16-24VAC 0.270 - 0.4850.0 Buzz Intermittent Holding Force - 1000 lbs **Non-Handed Operation** 16-24VDC 0.380 - 0.6150.0 Silent Intermittent



### 1001-2

For use in new or replacement installations in wood and metal jambs. For use with locksets having up to 5/8" throw, based on 1/8" door gap.

Steel Face Plate 5-7/8" x 1-1/4" - Narrow Style Face Plate - Mortise Backset 1-1/2" - Cavity Depth 9/16" - Cavity Width 9/16" - Cavity Height 1-11/16"

Price:	
1001-2 (Brass Powder Coated)	\$72
<b>1001-2C</b> (Satin Chrome – BHMA651)	\$78



### 1002-2

For use in new or replacement installations in wood and metal jambs. Auxiliary lever ramps for use with locksets which contain dead locking levers. For use with locksets having up to 5/8" throw, based on 1/8" door gap.

Face Plate 7-15/16" x 1-7/16" – Auxiliary Ramp 2-7/8" Height – Mortise Backset 1-1/2" – Cavity Depth 9/16" – Cavity Width 9/16" – Cavity Height 1-11/16"

Price:	
1002-2 (Aluminum Powder Coated)	\$94
1002-2DB (Dark Bronze Powder Coated)	\$99

# ACCESSORIES

THE COMPLETELY
REDESIGNED 018-4/017TDC-4

NOW UTILIZING ROLLING CODE WITH OVER 4+ BILLION CODES AND IN A VARIETY OF COLORS.





THE IMPROVED
ANSI-ITL

INSTALL 2-3/4" & 4-7/8" ELECTRIC STRIKES EASIER.

### **WIRELESS CHIMES**

FAST AND EASY INSTALLATION



# THE INSTALLATION SOLUTION FOR THE TRINE STRIKES

## 4850-ITL

"Feel" the door work with the strike on the frame... then drill.

- 4850-ITL installation tool has magnets installed which allows it to attach to steel frames, so you can:
  - Adjust and center the strike before ever drilling a hole eliminating any mistakes.
  - o Increase your installation speed on every job.
- 1/4" Spacer included, so the tool becomes 3/4" thick, and is also magnetized. (screws on side anchor the spacer to the tool)
- Included custom center punch makes precise marks on the frame for drilling. Marks all anchor pin holes, mounting screws, power, and optional LB sensor.
- Patented

Price:

4850-ITL **\$399** 



To really see the POWER of the 4850-ITL watch our video...

Search "4850ITL" on Youtube





## **ANSI-ITL**

Improved version! This replaces the 478-ITL.

A comprehensive installation tool for our Premium 2-3/4" and 4-7/8" ANSI electric strikes

 The ANSI-ITL installation tool was designed to allow you to easily install these popular strikes:

0 **234** 

o 234X-375

o **4100** 

• 4100DBDL

o **4200** 

o 478

- 478X-375
- o EN400
- Screw directly into the pre-existing tabs and mark.
- Carbide tip scribe included
- Adjustability allows for use with Timely<sup>®</sup>/Redi<sup>®</sup>/Raco<sup>®</sup> style frames.

Price:
ANSI-ITL \$65

www.trineonline.com

# THE NEW LATCHBOLT ONITORING SOLUTION



## **SINGLE SWITCH FOR** CYLINDRICAL LOCKS

Note: LBM-1 and LBM-2 are not electric strikes and do not release a latch.

The microswitch used for over 30 years...







### IS A THING OF THE PAST.

The life cycle of the old microswitches is far less than the strikes they were connected to. Trine's magnetic reed switch has a life cycle in excess of 2 million cycles.

Part of this durability lies in the moisture and weather resistant nature of the reed switch. The LBM-1 & 2 can work in environments where the old microswitches never could.



Strike Plate is not provided!

Strike Plate is not provided!

### LBM CHARACTERISTICS:

**CONTACT FORM:** CONTACT RATING: 10W

30V MAX AC/DC SWITCHING VOLTAGE:

**SWITCHING CURRENT:** 0.5 A

**CONTACT RESISTANCE** 

150 MILLIOHM STATIC:

**BREAKDOWN VOLTAGE:** 200 VDC

**OPERATING TEMP:** -40° - 130° C 2,000,000+ CYCLES RATE:

**Patent Pending** 



**Price:** \$118 LBM-1 Strike Plate is not provided!

Price: \$155 Strike Plate is not provided!

www.trineonline.com

## Accessories

### **Wireless Chimes**



### 234WB -- STROBE CHIME "See" Your Door Ring!!

- Sound and Sight 8 note Westminster or 2-note sound with flashing parallel light
- · Simply plug-in as many as desired wherever desired
- · Volume control- adjust to desired intensity
- Up to 100 ft. operating range
- 128 selectable channels. Setting the same code on multiple devices will allow them to chime at the same time (if within range). Setting different codes will allow multiple chimes in proximity to work without interference.
- 80db at 3 feet at max setting
- 6 Foot-Candles strobe output
- · FCC-IC approved, UL, CSA recognized

**Price:** 

**234WB** \$87



### 232 -- BATTERY OPERATED

- Field selectable 2 note or 1 note
- Requires 3 "C"batteries (not included)
- Up to 100ft operating range
- 64 selectable security codes. Setting the same code on multiple devices will allow them to chime at the same time (if within range). Setting different codes will allow multiple chimes in proximity to work without interference
- A-23 battery included
- FCC-IC approved

**Price:** 

232

\$31



### 233 -- PLUG IN

- Field selectable 8 note or 2 note
- Plugs into 120VAC outlet
- 128 selectable security codes. Setting the same code on multiple devices will allow them to chime at the same time (if within range). Setting different codes will allow multiple chimes in proximity to work without interference
- Up to 100 ft. operating range
- A-23 battery included
- UL recognized, FCC-IC approved

**Price:** 233

\$39

# New Upgraded Wireless Controller & Transmitter



### 017TDC-4 - WIRELESS CONTROLLER

NOW UTILIZING ROLLING CODE


- 500' Range
- 2 Channel receiver and transmitter
- Independently programmable A & B channel.
- 4, 8, 16 second delay or alternate action trigger
- Dry contact relay rated up to 30V @ 5 amps
- Single push button program erase (for security)
- Screw terminal connections
- Up to 8 transmitters per one receiver.
- FCC-IC approved.

 Not backwards compatible with any previous 017TDC/018 models. Price: 017TDC-4 \$79

## 018-4 - WIRELESS TRANSMITTER

### **TWO BUTTON TRANSMITTER**

- Four color options
- 8 transmitters per receiver.
- LED indicates operation
- Rolling Code technology provides self learning and 4+ billions codes.
- A-23 Battery Included
- FCC-IC approved



PLEASE SPECIFY
COLOR WHEN
ORDERING

Price: 018-4-BLK 018-4-BLU 018-4-RED 018-4-WHT

## Accessories

# Door Alarms, Switches, & Motion Alerts



### 206-2 - MOTION ALERT ANNUNCIATOR

- Moving objects are detected by changes in reflected light
- Battery operated with 2 "C" cells (not included)
- 3 selectable tones, 8 note melody, 2 note repeated, 2 note alternating tone
- Off, high &low volume control switch 77db (low) and 84db (high) @ 3 ft
- Durable white moulded plastic case 3-1/6" x 4-3/8" x 2-3/8"

Price: 206-2 \$27



### 206-3 - WIRELESS ENTRY/EXIT SIGNAL KIT

- 1 note, 2 note or 8 note melody chime, field selectable
- Wireless battery-operated door contact switch A-23 battery (included)
- Up to 100ft range 128 selectable codes. Setting the same code on multiple devices
  will allow them to chime at the same time (if within range). Setting different codes will
  allow multiple chimes in proximity to work without interference
- Receiver plugs into 120 VAC outlet
- Adjustable volume control, 74db (low) 82db (high) @ 3ft
- UL recognized, FCC-IC approved

Price: 206-3 \$55

\$11

Price:

215



### 215 - WINDOW/DOOR ENTRY/EXIT SIGNAL KIT

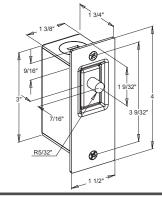
- N/O magnetic contact switch activates alarm
- User can set for Chime or 105db alarm sound
- · On/Off switch
- No wiring
- (3) L1154 batteries (included)
- Contacts provided with mounting tape









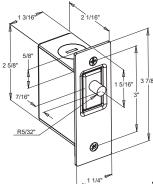


### 340 -- ELECTRIC DOOR SWITCH

- Face plate brass finish 4"H x 1-1/2"W
- Box 3"H x 1-3/8"W x 1-3/4"D
- Switch Rating: 120VAC, 10 Amps 250VAC, 5 Amps
- Field selectable N/C or N/O
- Stamped steel case UL, CSA listed switch & wire leads
- Faceplate Powder Coated Brass
- 4 knockouts 7/8"

Price: 340 \$20





### 342 -- ELECTRIC DOOR SWITCH (NARROW STYLE)

- Face plate brass finish 3-7/8"H x 1-1/4"W
- Box 2-5/8"H x 1-3/16"W x 2-1/8"D
- Switch Rating: 120VAC, 10 Amps 250VAC, 5 Amps
- Field selectable N/C or N/O
- Stamped steel case UL, CSA listed switch & wire leads
- Faceplate Powder Coated Brass
- 4 knockouts 7/8"

Price: 342 \$20

### Door Chimes, Bells, Buzzers, & Chime Kits







### 201 - CHIME KIT

- (1) White chime base, (2) Unlighted 66W white push buttons, and (1) 16VAC-10VA Hard wire transformer
- · Mounting hardware included, excluding wire
- Offers 2 note front door/1 note rear door ability

Price:

201 \$27





### 203 - CHIME KIT

- (1) White chime base, (1) Lighted 45LG push button, and (1) 16VAC-10VA Hard wire transformer
- Mounting hardware included, excluding wire
- Offers 2 note front door/1 note rear door ability

Price:

203 \$27



### 240 - CHIME

- · Chime base with solid white cover
- Offers 2 note front door/ 1 note rear door ability
- Operating voltage 12-16VAC Mounting base hardware provided
- 80 db sound at 3 feet Outer dimension 7-1/4" x 4-3/4" x 1-7/8"

Price:

240

\$28



### 296 - CHIME

- · Chime base with solid white cover
- Offers 2 note front door/1 note rear door ability
- Operating voltage 12-16VAC Mounting base hardware included
- 75db sound at 3 feet Outer dimension 1-1/8" x 4" x 2"

**Price:** 

296 \$19



### **270 - BUZZER**

- Enclosed buzzer 92db sound at 3 feet
- Operating range 3-6VDC, 8-16 VAC, 1 Amp draw
- · Aluminum powder coat finish
- Includes mounting hardware

**Price:** 

**270 \$15** 



### 272 - BELL

- 100 db sound at 3 feet 2-1/2" open bell
- Operating range 3-6VDC, 8-16 VAC, 1 Amp draw
- · Aluminum powder coat finish
- Includes mounting hardware

**Price:** 

272 \$17



### 274 - BELL

- 100 db sound at 3 feet 4" open bell
- Operating range 3-6VDC, 8-16 VAC, 1 Amp draw
- · Aluminum powder coat finish
- · Includes mounting hardware

Price:

274

\$19



### 275 - ENCLOSED BELL

- 88 db at 3 feet
- Operating range: 3-8VDC, 1.4 Amp draw
- 6-8VAC, 0.7 Amp draw
- Grey finish Includes mounting hardware

**Price:** 

275 \$21



### 276 - ENCLOSED BELL & BUZZER

- 88 db at 3 feet
- Operating range: 3-8VDC, 1.4 Amp draw
- 6-8VAC, 0.7 Amp draw

Price:


276

\$25

## Accessories

### **Transformers**

For electric strikes, bells, buzzers, chimes, and other low voltage devices. A complete line of U.L. Listed step down transformers. Easy to install, low voltage, 120AC primary for residential, commercial and industrial uses. Transformers will safely take themselves off line when they overheat. Transformers can be either base mounted or attached to standard knockouts on boxes or cabinets (except plug-in types.) All primary leads are pre-stripped for quick connection.





For standard 1/2" knockouts
 120 volt primary AC

• 2-5/32"D x 2-1/2"H x 2"W 8oz

• Electric Characteristics: 16VAC - 10VA - 0.625 AMPS

Price: 522 \$16

### 525 - (2) - CLAMP ON TYPE/TRI VOLT (AC)

ullet Equipped with convenient screw-bracket mounting clamp for standard 1/2" knockouts

• 120 volt primary AC • 2-1/4"D x 2-3/16"H x 2-5/16"W 13oz

• Electric Characteristics: 8VAC - 10VA - 1.25 AMPS 16VAC - 10VA - 0.62 AMPS

24VAC -- 20VA -- 0.83 AMPS

Price:

525 \$24

### 598 - (2) - CLAMP ON TYPE/TRI VOLT (AC)

 Equipped with convenient screw-bracket mounting clamp for standard 1/2" knockouts

• 120 volt primary AC • 2-15/16"D x 2-7/32"H x 2-11/32"W 1lb 6oz

• Electric Characteristics: 8VAC - 20VA - 2.50 AMPS 16VAC - 30VA - 1.88 AMPS 24VAC - 30VA - 1.25 AMPS

Price:

598 \$27



 Equipped with convenient screw-bracket mounting clamp for standard 1/2" knockouts

• 120 volt primary AC • 2-15/16"D x 2-3/16"H x 2-11/32"W 1lb 6oz

• Electric Characteristics: 24VAC - 40VA - 1.65 AMPS

**Price:** 

**Price:** 

**5201** 

**Price:** 

5203

**Price:** 

5204

**Price:** 

Price:

5209

599 \$28

\$24

\$24

\$24



• 120 volt primary AC • 2"D x 3"H x 2-1/2"W 7oz

• Electric Characteristics: 24VAC - 20VA - 0.834 AMPS

5203 - (3) - PLUG IN TYPE (AC)

• 120 volt primary AC • 2"D x 3"H x 2-1/2"W 7oz

• Electric Characteristics: 16VAC - 20VA - 1.250 AMPS

5204 - (3) - PLUG IN TYPE (AC)

• 120 volt primary AC • 2"D x 3"H x 2-1/2"W 7oz

• Electric Characteristics: 12VAC - 20VA - 1.667 AMPS

### 5205 - (4) - PLUG IN TYPE/TRI VOLT (AC)

• 120 volt primary AC • 2"D x 3"H x 2-1/2"W 7oz

• Electric Characteristics: 8VAC - 10VA - 1.25 AMPS 16VAC - 10VA - 0.62 AMPS 24VAC - 20VA - 0.83 AMPS Price: 5205 \$29

5208 - (5) - PLUG IN TYPE (DC)

• 120 volt primary AC, Corded output lead • 2"D x 3-1/4"H x 2-3/8"W 1lb 2oz

• Electric Characteristics: 12VDC - 12VA - 1.00 AMPS 5208 \$31

### 5209 - (5) - PLUG IN TYPE (DC)

• 120 volt primary AC, Corded output lead • 2"D x 3-1/4"H x 2-3/8"W 1lb 2oz

• Electric Characteristics: 24VDC - 12VA - 0.50 AMPS

SR1 - (6) - SILICON RECTIFIER (SR-1) Not Recommended for 4850

• For converting AC voltage to DC voltage • For AC power supplies up to 27 volt AC 1 amp.

Note: DC strikes do not buzz, click only
 Electric Characteristics:
 Size 1" x 1/2" x 1"
 Electric Characteristics:
 12-27VAC - 1.00 AMPS

Price: \$25



\$31

## **Pushbuttons**



### \*PUSH BUTTONS MUST BE PURCHASED IN PACKS OF 10 UNLESS NOTED\*

JRP, SRP



45A, 45G, 45LA 45LG









66 Series

66B Shown





**71 Series** 71A & 71G Shown



91P

1	<u>IS MUST BE PURCHASED IN PACKS OF 10 UN</u>	<u>LESS N</u>	OTED*
	JRP - Polished Solid Brass w/ black center 1-3/4" Body Diameter - for use up to 30 volts AC or DC	Price: JRP	\$7.50
	SRP Polished Solid Brass w/ black center 2-1/4" Body Diameter for use up to 30 volts AC or DC	Price: SRP	\$8.00
	45A – Silver Rim with Pearl Center 5/8" Body Diameter – for use up to 30 volts AC or DC	Price: 45A	\$5.50
	45G Gold Rim with Pearl Center 5/8" Body Diameter - for use up to 30 volts AC or DC	Price: 45G	\$5.50
	45LA – Silver Rim with Lighted Pearl Center 5/8" Body Diameter – for use up to 16 volts AC or DC	Price: 45LA	\$7.50
	45LG Gold Rim with Lighted Pearl Center 5/8" Body Diameter – for use up to 16 volts AC or DC	Price: 45LG	\$7.50
2	55P Weatherproof Polished Solid Brass 2-1/2" Body Diameter *Sold in single packs* or use up to 30 volts AC or DC go to trineonline.com for more info	Price: 65P	\$52.00
	66B Black with White Bar Molded Plastic 2-3/4"L X 3/4"W X 5/8"H for use up to 30 volts AC or DC	Price: 66B	\$5.50
	66C Silver w/ White Bar Molded Plastic 2-3/4"L X 3/4W" X 5/8"H - for use up to 30volts AC or DC	Price: 66C	\$5.50
	66G Gold w/ White Bar Plated Molded Plastic 2-3/4"L X 3/4"W X 5/8"H - for use up to 30 volts AC or DC	Price: 66G	\$5.50
	66W - White with White Bar Molded Plastic 2-3/4"L X 3/4W" X 5/8"H - for use up to 30 volts AC or DC	Price: 66W	\$5.50
	66LB Lighted Black w/ White Bar Molded Plastic 2-3/4"L X 3/"4W X 5/8"H – for use up to 16 volts AC or DC	Price: 66LB	\$8.50
	66LC - Lighted Silver w/ White Bar Plated Molded Plastic 2-3/4"L X 3/4W" X 5/8"H - for use up to 16 volts AC or DC	Price: 66LC	\$8.50
	66LG Lighted Gold w/ White Bar Plated Molded Plastic 2-3/4"L X 3/4"W X 5/8"H for use up to 16 volts AC or DC	Price: 66LG	\$8.50
	66LW – Lighted White w/ White Bar Molded Plastic 2-3/4"L X 3/4"W X 5/8"H – for use up to 16 volts AC or DC	Price: 66LW	\$8.50
	71A – Anodized Aluminum Housing w/ Black Bar 2-3/4"L X 1"W X 3/4"H – for use up to 30 volts AC or DC	Price: 71A	\$9.00
	71DB Dark Bronze Powder Coated Housing w/ Black Bar 2-3/4"L X 1"W X 3/4"H - for use up to 30 volts AC or DC	Price: 71DB	\$9.00
	71G Anodized Brass Aluminum Housing w/ Black Bar 2-3/4"L X 1"W X 3/4"H - for use up to 30 volts AC or DC	Price: 71G	\$9.00
	71LA Lighted Anodized Aluminum Housing w/ White Bar 2-3/4"L X 1"W X 3/4"H - for use up to 16 volts AC or DC	Price: 71LA	<b>\$10</b> .00
	71LDB Dark Bronze Powder Coated Housing w/ White Bar 2-3/4"L X 1"W X 3/4"H - for use up to 16 volts AC or DC	Price: 71LDB	\$ <b>10</b> .00
	<b>71LG Lighted Anodized Brass Aluminum Housing</b> w/ White Bar 2-3/4"L X 1"W X 3/4"H - for use up to 16 volts AC or DC	Price: 71LG	\$10.00
	91P – Multi-Family, Polished Solid Brass Housing 4-3/4"L X 5/8"W X 3/4"H – for use up to 30 volts AC or DC *Must be ordered in 5 pack quantity	Price: 91P	\$18.00
	94P 3-Button Multi-Family, Polished Solid Brass Housing 7"L X 5/8"W X 3/4"H - for use up to 30 volts AC or DC *Must be ordered in 5 pack quantity	Price: 94P	\$20.00
	www.trineonline.com		

## lossary

### **ALTERNATING CURRENT (AC)**

An electric current that reverses direction in a circuit at regular intervals.

### **CONTINUOUS DUTY**

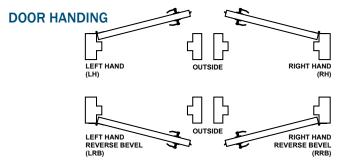
A device that is designed to operate continuously without rest.

#### **CURRENT**

Measured flow of electrons through an electrical conductor. Normally measured in amperes.

### **DIRECT CURRENT**

An electric current flowing in one direction.



HANDING OF DOOR IS ALWAYS DETERMINED FROM THE OUTSIDE.

#### **FAIL SAFE**

A device that is normally open and locks when power is applied to the unit. Example: During a loss of power the device remains open. Often listed as "RS"

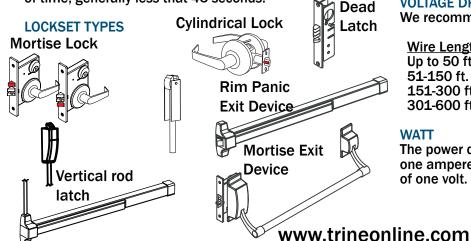
### **FAIL SECURE**

A device that is normally closed or locked until power is applied. Example: During a loss of power the device remains locked.

A device that is placed in the path of energy that will break the circuit if the current becomes too great. This is accomplished by having a strip or metal that will melt when the current exceeds the required amount.

### INTERMITTENT DUTY

A device that is designed to operate for a short period of time; generally less that 45 seconds.



### **NORMALLY OPEN**

The contacts of a switch or relay are normally open or not connected. When activated the contacts close or become connected. EXAMPLE: A switch is not depressed and the circuit is not complete.

#### **NORMALLY CLOSED**

The contacts of a switch or relay are normally closed or connected. When activated the contacts open or become disconnected. EXAMPLE: A switch is not depressed and the circuit is complete.

#### **OHMS**

The measure of resistance of an electrical device to resist the flow of energy.

#### **RECTIFIER**

A device that is commonly used to convert AC to DC. Commonly used to silence the audible sound that an electrical strike can make while energized on AC current.

#### **RELAY**

An electro-magnetic device activated by a variation in conditions in one electric circuit and controlling a larger current or actuating other devices in the same or another electric circuit.

### STANDARD VOLTAGE

Electric door strike supplied with magnetic coils: 4-6VDC/8-16VAC. Electric door strikes supplied with a solenoid coil: 6-10VDC, 10-16VAC; other voltages available.

#### **TRANSFORMER**

A device consisting essentially of two or more coils of insulated wire that transfers alternating current by electromagnetic induction from one winding to another at the same frequency, but usually with changed voltage & current.

### VOLT

A unit of electric potential equal to the difference of electric potential between two points that have a resistance of one ohm and through which a current of one amperes is flowing.

### **VOLTAGE DROP?**

We recommend the following wire sizes:

Wire Length	12V	24V
Up to 50 ft.	18 AWG	20 AWG
51-150 ft.	16 AWG	18 AWG
151-300 ft.	<b>14 AWG</b>	16 AWG
301-600 ft.	12 AWG	14 AWG

The power developed in a circuit by a current of one ampere flowing through a potential difference of one volt.

## **Strike Selector**



### What lockset do you have?

**Cylindrical Lock** 

Mortise with a deadbolt

**Mortise Lock** 

**Mortise Lock** 

Your choice of electric strikes are:







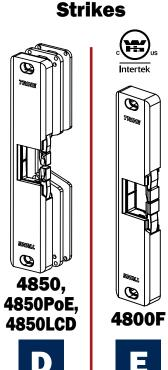
Intertek

294 & Burg

Rated

TRINE

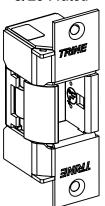






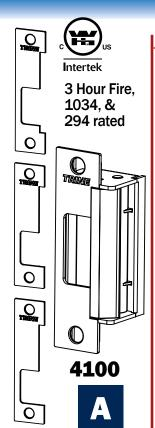
### THE OUTDOOR SOLU-**TION FOR ELECTRIC STRIKES**

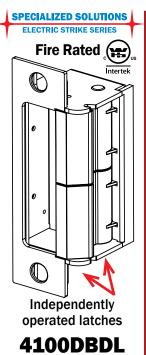
3 Hour Fire, 1034. & 294 rated



**400CMRP** 







Removeable Fascia to match the frame. 4200



### **Compatible Door Frames**

- Aluminum
- **Hollow Metal**
- Wood

Use the 4100RX for Raco® frames (covers the extra 1/4" gap in the frame)

- Aluminum
- **Hollow Metal**
- Wood

**Best strike** for allowing deadbolt privacy with an override.

B

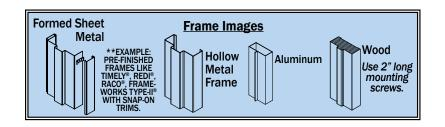
- Aluminum
- Wood

**ONLY** strike with Fascia **Color Options** -- Match the Fascia to your frame!

- Aluminum
- **Hollow Metal**
- Wood

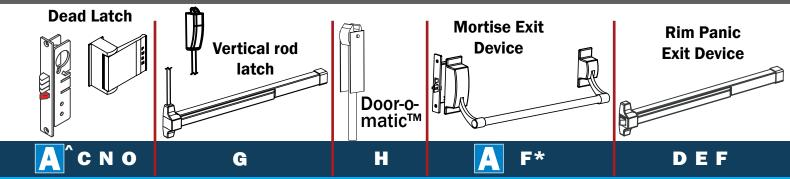
- **Hollow Metal**
- Wood
- **Great for Gates**

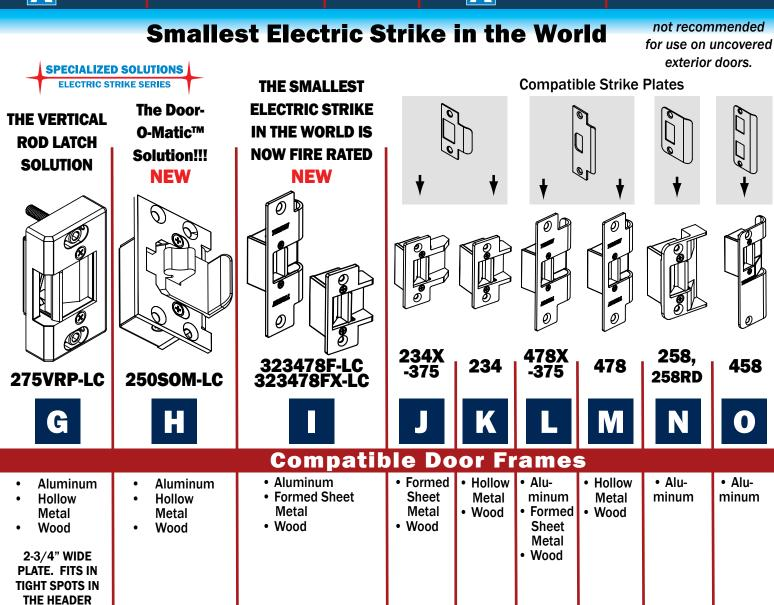
F\* for use on offset mortise locks in outdoor situations see 430/435 on pg 28





### **Strike Selector**





### **CONDITIONS OF SALE**Distributors and Other Commercial Customers

Note: The following Conditions of Sale are subject to change: All Sales Transactions are subject to the latest published Conditions of Sale of the Trine Access Technology Corporation and to any Special Conditions of Sale which may be contained in applicable Trine quotations and acknowledgements. Modified product warranties are provided to consumers.

1. ACCEPTANCE, GOVERNING PROVISIONS AND CANCELLATIONS. No order for Trine Access Technology or services shall be binding upon Trine until accepted by a writing of an authorized official of Trine or by shipment or other performance of such order. Any such order shall be subject to these Conditions of Sale, and acceptance shall be expressly conditioned on assent to such Conditions, which assent shall be deemed given unless purchaser shall expressly notify Trine to the contrary prior to the earlier of any shipment or other performance of an order by Trine or within five (5) days after purchaser's receipt of any acknowledgement or confirmation of such order. Trine expressly reserves the right to reject and withdraw acceptance of any order.

No order accepted by Trine may be altered or modified by purchaser unless agreed to in a writing signed by an authorized official of Trine; and no such order may be cancelled or terminated except upon payment of Trine's loss, damage and expense arising from such cancellation or termination. These Conditions of Sale may not be supplemented or modified by course of dealing, course of performance or any oral communication between the parties. No modified or other conditions will be recognized by Trine unless specifically agreed to in writing and failure of Trine to object to provisions contained in any purchase order or other communication from a purchaser (including, without limitation, penalty clauses of any kind) shall not be construed as a waiver of these Conditions nor an acceptance of any such provisions.

Unless otherwise agreed in writing by a duly authorized representative of Trine, products sold hereunder are not intended for use or in connection with a nuclear facility or activity. If so used, Trine disclaims all liability for any nuclear damage, injury or contamination, and purchaser shall indemnify Trine against any such liability, whether as a result of breach of contract, warranty, tort (including negligence) or otherwise. Any contract for sale and these Conditions shall be governed by and construed according to the laws of the State of Connecticut. Any dispute arising out of or relating to these Conditions of Sale or any matter relating hereto shall be brought in the federal or state courts sitting in or for the Bethel. Connecticut, and the parties waive any objection they may have to the jurisdiction or subject matter of these courts.

2. QUOTATIONS AND PRICES. Written quotations are conditioned upon acceptance by purchaser within thirty (30) days from the date issued and shall be considered as offers by Trine to sell during such thirty (30) day period on these Conditions of Sale unless sooner terminated by notice. Other Trine publications are maintained as sources of general information and are not quotations or offers to sell.

All clerical errors are subject to correction.

#### MINIMUM ORDER: \$100.00 Net. DROP SHIP FEE: Trine reserves the right to charge a fixed fee of \$10.00 for shipping to an address other than customers.

All prices are subject to change without notice. In the event of a net price change, the price of equipment on order but unshipped will be adjusted to the price in effect at the time of shipment. Downward adjustment of prices shall apply only to unshipped portions of outstanding orders.

3. PAYMENT TERMS. Unless otherwise agreed by Trine, terms of payment for Trine products to purchasers of satisfactory credit are either (1) a 1% cash discount for all invoices paid in full if the payment is received by Trine within 10 days after the date of Trine's invoice. Applicable terms of payment are stated in quotations or on the discount sheet for the product involved. Cash discount will apply only to the net amount of the invoice after transportation charges and taxes. A late charge of 1% per month or the maximum amount permitted by law will be applied to all past due amounts.

Trine reserves the right at any time to demand full or partial payment before proceeding with a contract of sale if, in its judgment, the financial condition of purchaser shall not justify the terms of payment specified. If delivery is delayed or deferred by purchaser beyond the scheduled ate, payment shall be due in full when Trine is prepared to ship and the products may be stored at the risk and expense of purchaser. If purchaser defaults when any payment is due, then the whole contract price shall become due and payable upon demand, or Trine, at its option, without prejudice to other lawful remedies, may defer delivery or cancel the contract for sale.

- 4. TAXES AND OTHER CHARGES. Any manufacturer's tax, retailer's occupation tax, use tax, sales tax, excise tax (except the Federal excise tax on vehicles), duty, custom, inspection or testing fee, or other tax, fee or charge of any nature whatsoever, imposed by any governmental authority, on or measured by any transaction between Trine and purchaser, shall be paid by purchaser in addition to the prices quoted or invoiced. In the event Trine shall be required to pay any such tax, fee or charges, purchaser shall reimburse Trine therefore; or, in lieu of such payment, purchaser shall provide Trine at the time the order is submitted with an exemption certificate or other document acceptable to the authority imposing the same. Purchase orders must state the existence and amount of any such tax, fee or charge which it shall be Trine's responsibility to collect from purchaser and pay.
- 5. DELIVERY. Delivery of products to a carrier at any Trine facility or other shipping point shall constitute delivery to purchaser; and, regardless of freight payment, title and all risk of loss or damage in transit shall pass to purchaser at that time. Trine cannot be held responsible for breakage after having received "in good order" receipts from the transportation company. All claims for loss and damage must be made by purchaser to the carrier. Claims for shortages or other errors must be made in writing to Trine within 15 days after receipt of shipment, and failure to give such notice shall constitute unqualified acceptance and a waiver of such claims by purchaser. Unless otherwise agreed by Trine in quotations, discount schedules, catalogs or other Trine publications, all expenses of freight FOB Trine's place of shipment shall be borne by purchaser. No allowance will be made in lieu of transportation if purchaser accepts shipment at factory, warehouse, freight station, or otherwise supplies its own transportation. Method and route of shipment will be at the discretion of Trine unless purchaser shall specify otherwise, and any additional expense of the method or route of shipment specified by purchaser shall be borne by purchaser. Trine reserves the right to make delivery in installments, unless otherwise expressly stipulated in the contract for sale; and all such installments when separately invoiced shall be paid for when due per invoice, without regard to subsequent deliveries. Delay in delivery of any installment shall not relieve purchaser of its obligations to accept remaining deliveries.
- 6. SUBSTITUTES. Trine may furnish suitable substitutes for materials unobtainable because of priorities or regulations established by governmental authority or non-availability of materials from suppliers, and assumes no liability for deviation from published dimensions and descriptive information not essential to proper performance of the products.
- 7. WARRANTIES TO DISTRIBUTORS AND OTHER COMMERCIAL CUSTOMERS. Trine warrants products manufactured by it to be free from defects in materials and workmanship for a period of one (1) year from date of shipment by Trine, except for all Axion (R) labeled products which are covered for two (2) years from date of shipment by Trine. If within such period any such products shall be proved to Trine's satisfaction to be so defective, such products shall be repaired or replaced at Trine's option. This warranty shall not apply (a) to products not manufactured by Trine, (b) to products which shall have been repaired or altered by other than Trine so as, in its judgment, to affect the same adversely, or (c) to equipment which shall have been subjected to negligence, accident or damage by circumstances beyond Trine's control, or to improper operation, maintenance or storage, or to other than normal use or service. With respect to products not manufactured by Trine, the warranty obligations of Trine shall in all respect conform and be limited to the warranty actually extended to Trine by its supplier. The foregoing warranties do not cover reimbursement for transportation, removal, installation, or other expenses which may be incurred in connection with repair or replacement. Except as may be expressly provided in an authorized writing by Trine, Trine shall not be subject to any other obligations or liabilities whatsoever with respect to products manufactured by Trine or services rendered by Trine.

THE FOREGOING WARRANTIES ARE EXCLUSIVE AND IN LIEU OF ALL OTHER EXPRESS AND IMPLIED WARRANTIES, INCLUDING WITHOUT LIMITATION TITLE, MERCHANTABILITY AND FITNESS FOR A PARTICULAR PURPOSE.

- 8. LIMITATION OF LIABILITY. Anything to the contrary herein contained notwithstanding, TRINE ACCESS TECHNOLOGY, ITS CONTRACTORS AND SUPPLIERS OF ANY TIER SHALL NOT BE LIABLE IN CONTRACT, IN TORT (INCLUDING NEGLIGENCE OR STRICT LIABILITY) OR OTHERWISE FOR ANY SPECIAL, INDIRECT, INCIDENTAL CONSEQUENTIAL, PUNITIVE, OR EXEMPLARY DAMAGES WHATSOEVER. The remedies of the purchaser set forth herein are exclusive where so stated and the total cumulative liability of Trine, its contractors and suppliers of any tier, with respect to this contract or anything done in connection therewith, such as the use of any product covered by or furnished under the contract, whether in contract, in tort (including negligence or strict liability) or otherwise, shall not exceed the price of the product or part on which such liability is based. Further, any claim purchaser may have with reference to Trine products or services sold or provided hereunder shall be deemed waived by purchaser unless asserted against Trine in writing within 90 days from the date the purchaser discovered, or should have discovered, the basis for the claim.
- 9. RETURN OF EQUIPMENT. No products may be returned without first obtaining Trine's written permission and a returned goods authorization number. Trine shall issue a credit to purchaser for returned goods, subject to the terms of this paragraph, and purchaser will not be entitled to any other form of reimbursement for returns. Products accepted for credit, not involving a Trine error, **Shall be subjected to a minimum service charge of \$25.00**, **or a charge of 20% of invoice**, whichever is greater, plus all transportation charges incurred by Trine. THE MINIMUM RESTOCKING CHARGE IS \$25.00. Returned products must be securely packed to reach Trine without damage, any cost incurred by Trine to put the products in first class condition will be charged to purchaser.
- 10. PATENTS. As to products sold to purchaser by Trine, Trine shall defend any suit or proceeding brought against purchaser so far as based on a claim that said products constitute an infringement of any patent of the United States, if notified promptly in writing and given authority, information and assistance at Trine's expense for the defense of the same. In the event of a final award of costs and damages, Trine shall pay such award. In the event the use of said products by purchaser is enjoined in such a suit, Trine shall, at its own expense, either (a) procure for purchaser the right to continue using said products, (b) modify said equipment to render them non-infringing, (c) replace said products with non-infringing products, or (d) refund the purchase price (less depreciation) and the transportation and installation costs of said products. Trine will not be responsible for any compromise or settlement made without its written consent. The foregoing states the entire liability of Trine for patent infringement, and in no event shall Trine be liable if the infringement charge is based on the use of Trine products for a purpose other than that for which sold by Trine, any alteration to the Trine products or the use of the Trine products with any other product or service not manufactured by Trine. As to any products by Trine to purchaser and manufactured in accordance with designs provided by purchaser, purchaser shall defend, indemnify and hold harmless Trine against any award made against Trine for patent, trademark, or copyright infringement.
- 11. PATTERNS AND TOOLS. Notice will be given if special patterns or tools are required to complete any order. Charges for such patterns or tools do not convey title thereto or the right to remove them from Trine's plant. If patterns or tools are not used for a period of two years, Trine shall have the right to scrap them without notice.
- 12. FORCE MAJEURE. Trine shall not be liable in damages or otherwise for delays in shipment or default in delivery for any reason of force majeure or for any cause beyond Trine's reasonable control including, but not limited to (a) an act of nature; (b) government action, war, riots, civil commotion, embargoes or martial laws, (c) Trine's inability to obtain necessary materials from its usual sources of supply, (d) shortage of labor, raw material, production or transportation facilities or other delays in transit, (e) other contingencies of manufacture or shipment. In the event of any delay in Trine's performance due in whole or in part to any cause beyond Trine's reasonable control, Trine shall have such additional time for performance as may be reasonably necessary under the circumstances. Acceptance by purchaser of any goods shall constitute a waiver by purchaser of any claim for damages on account of any delay in delivery of such goods.



# Cross Reference Chart for Premium Electric Strikes

TRINE	Folger Adams	H.E.S.	Von Duprin	Adams Rite	RCI
4200		5000	4200 5100	7100 7400	4 Series 6 Series
4100		4500	6400 <sup>ф</sup>		
	712/712-75/732 732-75/642CYL <sup>©</sup>	1006 <sup>ф</sup>	6211/6211WF <sup>ф</sup>	7200 <sup>ф</sup>	<b>21</b> 64 <sup>ф</sup>
4100DBDL		1006CDB ≠	6400 ≠		F2 Series ≠
4850		9400∆, 9600			0563
4800F		9500, 9600	6300		0162F
4801		9700			
EN400	712/712-75/732 732-75/642CYL	1006J/7501	6211/6211WF	7200	2114/F4114*
EN430	652SYL	1006KD	6210		2134/2334
EN435	652RFL	1006K	6210		2124
EN800**	310-4	7000-783S**	6112	74R1	0161
EN850**	310-4	7000-789S**		74R2	
EN950	310-2	7505	6215/6226		
EN950W	310-2W				
EN960	310-2 3/4		6214/6224		
323478LC					
323478F-LC					
<b>234</b> ∂					
<b>258</b> ‡ ∂					
<b>458</b> Ω ∂					
<b>478</b> ‡ ∂		5000/5200+501		7400+	L6514+
<b>478RD</b> ‡ ∂		5000/5200+501"A"		7401+	L6504+
3250S0M-LC					
3275VRP-LC					

- **DBDL** for night latch function only. Competition does not have independent latches to allow for levels of override.
- + Strike has 1 1/16" backset vs. 1" backset for 3000 Series.
- Ω Requires 80% less cutting of frame. Fills the frame preparation of the Adams Rite MS Locks without the need To relocate tabs for 6 5/8" or 6 7/8" electric strikes.
- ‡ Requires 60% less frame face cutting other than models listed.
- $\triangle$  9400 backplate means it can only handle up to a 1/2" throw The 4850 can take up to a 1" throw.
- \* UL 90 Minute Fire Rated
- \*\* All Stainless Steel construction, not fire rated.
- Φ Not a shallow (1 3/8") backset cannot be used in 2" fire rated frames with 1/2" sheetrock ingress
- $\partial$  Number is for the Faceplate use with a 3012, 3024, 30LC, or 30RS Mechanism, see pg 29 for more details.
- NOTE: There may be variations in physical size or electrical characteristics between manufacturers. Information in the above chart based on manufacturers' catalogs and reference should be made to manufacturer's catalog for complete detail comparisons.



Trine Access Technology 2 Parklawn Drive, Suite F Bethel, CT 06801

PH: 203-730-1756 || FX:203-730-1781 www.trineonline.com

Effective Date June 1, 2018